Strawberries with Organic Vitazyme application

Researcher: Bence Kiraly, Natalia Simon, and Jeno Simon

Research organization: Biotek Agriculture Hungary Kft., 6636 Martely, hrsz. : 013818, Hungary; Vital Earth Resources, Inc. Gladewater, Texas, USA

Location: Kiszombar, Csongrad-Csanad State, Hungary Farm cooperator: Antal Toth, Kiszombar, Hungary Variety: Camarosa (Fragaria spp.) Planting date: March 7, 2020 Row spacing: 80 cm In-row spacing: 30 cm Soil traits: clay loam, 2.2% organic matter, 6.61 pH, good fertility Tillage: conventional

Experimental design: A small-plot experiment to evaluate the effect of Organic Vitazyme and Amalgerol biostimulants on strawberries was conducted in 2021. Plots were 2 x 5 meters (10 m² area), using six replications, in a randomized complete block design. The objective of the study was to evaluate the effect of these product and rates on strawberry growth, production, and quality.

Treatment	Proc			
neatment	April 9	April 20	May 6	May 21
1. Control	0	0	0	
2. Amalgerol	4 liters/ha	4 liters/ha	4 liters/ha	4 liters/ha
3. Organic Vitazyme	0.5 liters/ha	0.5 liter/ha	0.5 liter/ha	0.5 liter/ha
4. Organic Vitazyme	1 liter/ha	1 liter/ha	1 liter/ha	1 liter/ha
5. Organic Vitazyme	2 liters/ha	2 liters/ha	2 liters/ha	2 liters/ha
Crop stage, BBCH scale	49;80	60;60	67;90	73;90
Average height	12 cm	15 cm	22 cm	24 cm
Interval from previous appl.	0	11 days	16 days	15 days
Method of treatment	plant drench	foliar spray	foliar spray	foliar spray
Application amounts	10,000 liters/ha	300 liters/ha	300 liters/ha	300 liters/ha

Fertilization: none

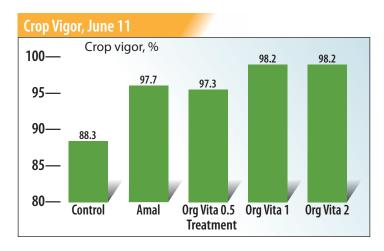
Organic Vitazyme application: See the rates and timing in the table.

Amalgerol application: See the rates and timing in the table. Amalgerol is a mixture of seaweed extracts, mineral oil, essential oils, and herbal extracts, and is "Qualified Organic" according to EC regulation number 834/2007, for organic use. It is produced by Hechenbichler, Innsbruck, Austria.

Pest control: March 30—Stomp herbicide at 4 liters/ha; April 20—Quadris fungicide at 0.8 liter/ha, and Benevia insecticide at 0.75 liter/ha; May 6—Quadris fungicide at 0.8 liter/ha

Crop vigor results:

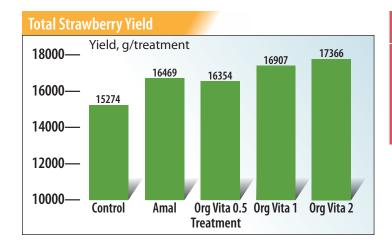
May 28 % 91.7 b 96.8 a 95.5 a 96.3 a	June 2 % 90.8 b 96.3 a 96.5 a	June 7 % 89.2 b 97.7 a 97.3 a	June 11 % 88.3 b 97.7 a 97.3 a
91.7 b 96.8 a 95.5 a	90.8 b 96.3 a 96.5 a	89.2 b 97.7 a 97.3 a	88.3 b 97.7 a
96.8 a 95.5 a	96.3 a 96.5 a	97.7 a 97.3 a	97.7 a
95.5 a	96.5 a	97.3 a	
			97.3 a
963a		1	i .
J0.5 u	96.8 a	98.0 a	98.2 a
97.2 a	97.5 a	98.5 a	98.2 a
2.19	2.30	2.74	1.81
2.31	2.41	2.87	1.89
0.0021	0.0004	0.0001	0.0001
	2.19 2.31 0.0021	2.19 2.30 2.31 2.41 0.0021 0.0004	2.19 2.30 2.74 2.31 2.41 2.87



All four treatments were significantly greater than the control at all four dates, though Organic Vitazyme at 1 and 2 liters/ha gave the highest values.

Phytotoxicity results: Neither product showed any phytotoxicity to the plants at any time. *Yield results:*

	Harvest date*					
Treatment	Rate	May 28	June 2	June 7	June 11	Total
	L/ha	g/plot	g/plot	g/plot	g/plot	g/plot
1. Control	0	2704 d	3878 d	4729 c	3963 d	15274 d
2. Amalgerol	4	2910 b	4137 c	5071 b	4351 bc	16469 c
3. Organic Vita	0.5	2810 c	4211 c	5031 b	4302 c	16354 c
4. Organic Vita	1	3103 a	4309 a	5100 b	4396 b	16907 b
5. Organic Vita	2	3143 a	4403 a	5292 a	4528 a	17366 a
LSD (P=0.10)		88	77	104	74	238
CV		3.01	1.85	2.08	1.72	1.45
Treatment F		0.0001	0.0001	0.0001	0.0001	0.0001
*Means followed by the same letter are not significantly different at P=0.10 according to the Student-Newman-Keuls Test.						



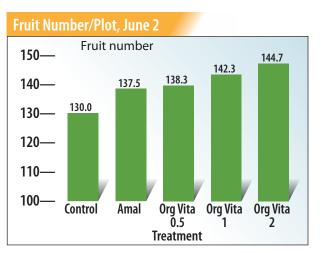
Yield increase above the control

Amalgerol, 4 liters/ha	+8%
Organic Vitazyme, 0.5 liter/ha	
Organic Vitazyme, 1 liter/ha	
Organic Vitazyme, 2 liters/ha	+14%

Both 1 and 2 liters/ha of Organic Vitazyme significantly increased the strawberry yield above the control especially the 2 liter/ha rate (+14%), while Amalgerol and 0.5 liter/ha Organic Vitazyme increased the yield less, by 8% and 7%, respectively.

Fruit number/plot - results:

		Harvest date*				
Treatment	Rate	May 28	June 2	June 7	June 11	
	L/ha	number	number	number	number	
1. Control	0	80.8 c	130.0 c	137.2 b	121.8 b	
2. Amalgerol	4	92.7 b	137.5 b	139.8 ab	124.5 ab	
3. Organic Vita	0.5	90.3 b	138.3 b	145.8 a	126.5 ab	
4. Organic Vita	1	97.3 a	142.3 b	141.5 ab	127.3 ab	
5. Organic Vita	2	98.8 a	144.7 a	140.7 ab	129.0 a	
LSD (P=0.10)		3.7	3.6	4.6	4.0	
CV		3.99	2.60	3.27	3.21	
Treatment F		0.0001	0.0001	0.0534	0.0458	
*Means followed by the same letter are not significantly different at P=0.10 according to the Student- Newman-Keuls Test.						

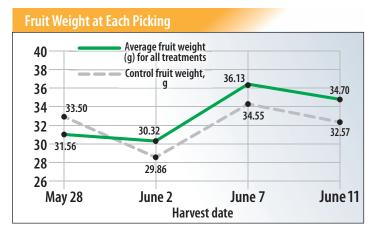


At all four harvest dates the number of strawberries harvested was significantly greatest with the 2 liter/ ha Organic Vitazyme treatment (+11%), followed by the other treatments, with the exception of the June 7 harvest, when the 0.5 liter/ha Organic Vitazyme number was the greatest.

Fruit weight results:

		Harvest date*				
Treatment	Rate	May 28	June 2	June 7	June 11	
	L/ha	grams	grams	grams	grams	
1. Control	0	33.50 a	29.86 a	34.55 b	32.57 b	
2. Amalgerol	4	31.43 b	30.10 a	36.29 ab	35.13 a	
3. Organic Vita	0.5	31.12 b	30.45 a	34.51 b	34.02 a	
4. Organic Vita	1	31.90 b	30.27 a	36.07 ab	34.52 a	
5. Organic Vita	2	31.80 b	30.44 a	37.64 a	35.11 a	
LSD (P=0.10)		1.02	0.80	1.52	1.23	
CV		3.20	2.67	4.26	3.59	
Treatment F		0.0065	0.6837	0.0095	0.0101	
*Means followed by the	same letter a	re not significantly o	different at P=0.10 a	ccording to the Stu	dent-Newman- Keuls	

"Means followed by the same letter are not significantly different at P=0.10 according to the Student-Newman-Keuls Test.



Fruit weight was significantly greatest for the untreated control at the first picking, but that situation reversed by the time of the last harvest, when all four treatments produced significantly heavier fruit than did the control.

Unmarketable fruit results:

		Harvest date*				
Treatment	Rate	May 28	June 2	June 7	June 11	
	L/ha	%	%	%	%	
1. Control	0	4.7 a	2.2 a	2.3 a	3.3 a	
2. Amalgerol	4	4.0 a	2.1 a	2.1 a	1.9 b	
3. Organic Vita	0.5	3.1 a	2.0 a	1.3 a	2.1 b	
4. Organic Vita	1	4.0 a	1.6 a	1.7 a	1.4 b	
5. Organic Vita	2	3.7 a	1.5 a	1.4 a	1.7 b	
LSD (P=0.10)		1.2	0.7	0.7	0.6	
CV		31.17	36.94	42.21	30.34	
Treatment F		0.3336	0.3582	0.1150	0.0005	
*Means followed by the Test.	same letter ar	e not significantly o	different at P=0.10 a	according to the Stu	dent-Newman-Keuls	

Unmarketable yield

Control	
Amalgerol,	
Organic Vitazyme, 0.5	
Organic Vitazyme, 1	

The unmarketable yield was not significantly different for any of the five treatments except for the final picking, when the control produced significantly more unmarketable berries than did the other four treatments. Considering all four pickings, the unmarketable yield was as shown on the left:

Sugar control results:

May 28 Brix 9.92 a 9.98 a	June 2 Brix 9.82 a 9.93 a	June 7 Brix 8.83 b 10.07 a	June 11 Brix 9.17 b 10.57 a
9.92 a	9.82 a	8.83 b	9.17 b
9.98 a	9.93 a	10.07 a	10 57 a
			10.57 a
10.00 a	9.92 a	10.05 a	10.38 a
9.97 a	10.07 a	10.28 a	10.50 a
10.05 a	10.13 a	10.37 a	10.73 a
0.48	0.34	0.47	0.49
4.83	3.38	4.77	4.79
	0.5152	0.0001	0.0001
		4.83 3.38	4.83 3.38 4.77

Test. Twenty fruit were sampled for each plot and averaged.

Average Sugar Content for Four Pickings

Control	9.44 Brix
Amalgerol,	10.14 Brix (+7%)
Organic Vitazyme, 0.5	
Organic Vitazyme, 1	
Organic Vitazyme, 2	

For all four pickings the control berries had the least sugar, but significantly less for the last two pickings. All other values were statistically the same, but the Organic Vitazyme at 2 liters/ha in all cases produced the sweetest fruit. **Plant diameter results:** The size of the leaf canopy of the plants did not differ significantly among all five treatments. **Leaf chlorophyll results:** A Minolta SPAD meter was used to evaluate 20 leaves for each treatment, and these values were averaged.

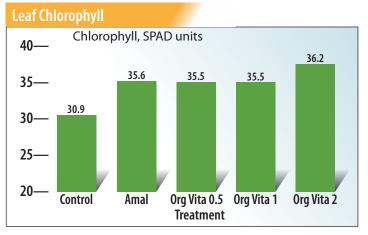
> А 0

Treatment	Rate	Leaf Chlorophyll on June 2
	L/ha	SPAD units
1. Control	0	30.9 b
2. Amalgerol	4	35.6 a
3. Organic Vita	0.5	35.5 a
4. Organic Vita	1	35.5 a
5. Organic Vita	2	36.2 a
LSD (P=0.10)		1.3
CV		3.76
Treatment F		0.0035

Both Amalgerol and Organic Vitazyme at all levels significantly increased leaf chlorophyll above the control, with the 2 liter/ha Vitazyme treatment increasing it the most (5.3 SPAD units).

Increase in Leaf Chlorophyll Above the Control, SPAD units				
malaerol	+4.2			
	5+4.0			
9				

Organic Vitazyme, 1+4.6 Organic Vitazyme, 2+5.3



Conclusions: This small-plot replicated strawberry study in Hungary showed that both Organic Vitazyme, at 0.5, 1, and 2 liter applications four times, and Amalgerol, also with four applications, improved most parameters measured during the course of the trial. The 2 liter/ha Organic Vitazyme treatment was superior to the other three for yield (+14%), fruit number (+11%), unmarketable fruit (2.1% less), fruit sugar content (+9% Brix), and leaf chlorophyll (+5.3 SPAD units). It is presumed that the superior chlorophyll content of the leaves of Treatment 5 accounted for the highest values for yield, sugar, and other parameters. Amalgerol and the other two Organic Vitazyme treatments also increased most measurements above the control, oftentimes significantly.

Strawberries with Vitazyme application

Vitazyme Field Tests for 2019

Researcher: Eng. Francisco Camacho and MC. Lucero Fernandez Research organizers: Agrocamdel and Grupo Lucava, Mexico Location of trial: Tarandacuao, Guanajuato, Mexico Variety: Albion Experimental design: A greenhouse of first-year strawberry plants (1 hectare) was

treated with Vitazyme and compared to untreated strawberries to evaluate effects on yield, brix, shelf life, and revenue.

1 Control 🕗 Vitazyme

Fertilization: unknown **Vitazyme application:** 1 liter/ha of Vitazyme four times at one-month intervals during blossoming

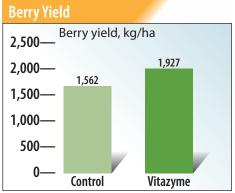


Vitazyme was sprayed on these strawberries four times at monthly intervals, producing 23% more yield and nearly 2 brix more sugar.

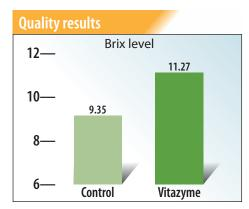
Yield results: The average yield per picking was determined.

Treatment	Berry yield	Yield change
	kg/ha	kg/ha
1. Control	1,562	
2. Vitazyme	1,927	365 (+23%)

Increase in strawberry yield with Vitazyme: 23%



Quality results: Brix determinations were made on a number of berries for each treatment.



Shelf-life results: There was a remarkable improvement in shelf-life with the Vitazyme treated strawberries, as can be seen in this series of photos taken at 24, 48, 72, and 96 hours after harvest.

Increase in brix with Vitazyme: 1.92 percentage-points (21%)



24 hours after picking, the Vitazyme treated strawberries on the left are better formed and shiny.



48 hours after picking, the treated berries on the left are still intact and show no deterioration, as do the control berries.



72 hours after picking the control berries are rapidly being consumed by fungi, while the Vitazyme treated fruit on the left has little damage.

Income results: The strawberries were valued at \$12 MXN/kg.

Treatment	Revenue	Revenue change
	\$MXN/ha	\$MXN/ha
1. Control	18,749.25	
2. Vitazyme	23,124.08	4,374.83 (+23%)



96 hours after picking, fungi has totally overhwelmed the untreated strawberries on the right, and the treated berries still have considerably less damage.

Increase in revenue with Vitazyme: \$4,375 MXN/ha (23%)

Conclusions: This Mexican strawberry trial, using four Vitazyme foliar sprays at one-month intervals, proved that the product increased fruit brix by a remarkable 1.92 percentage points (21%), while increasing the yield by 23%. Revenue was also increased by 23% (\$4,375 MXN/ha), but perhaps the most remarkable effect of Vitazyme was the marked improvement in shelf-life, as evidenced by the photo display shown in this study. The Vitazyme program for strawberries in Mexico is thus shown to be an excellent adjunct to conventional production practices.

Vitazyme Field Tests for 2018

Strawberries with Vitazyme application (Fragaria vesca var. americana)

—A Synergism Trial with Bio Seed

Researcher: David Holden **Research organization:** Holden Research and Consulting, Camarillo, California **Study directors:** Tristan Hudak **Location:** Silent Springs Farms, Oxnard, California **Variety:** Portola **Soil test values:** pH = 7.9, organic matter = 1.5%, estimated N-release = 52 lb/acre, P1 = 195 ppm, K = 263 ppm, Mg = 344 ppm,

Ca = 2,760 ppm, Na = 206 ppm, NO₃-N = 39 ppm, SO₄-S = 321 pm, Zn = 2.3 ppm, Mn = 3 ppm, Fe = 8 ppm, Cu = 0.9 ppm,

B = 3.7 ppm, percent base saturations = 3.7% K, 15.6% Mg, 75.8% Ca, 4.9% Na, cation exchange capacity = 18.2 meq/100 g of

soil (all analyses performed at A&L Western Agricultural Laboratories, Modesto, California) **Planting date:** July 16, 2018 **Plot size:** 4 x 6 meters (24 m²) **Replications:** 6

Design: randomized complete block design

Experimental design: A small-plot design was arranged to investigate the effects of Vitazyme and Bio Seed on the yield and profitability of this program on strawberry yield and profitability.

1 Control (Grower Standard) 🛛 Vitazyme + Bio Seed

Fertilization: grower standard *Pest program:* grower standard as needed

Vitazyme application: (1) 16 oz/acre (1.3 liters/ha) as a soil drench to the plants at planting on July 16; (2) through (6) 16 oz/acre (1.3 liters/ha) as a soil/foliar spray every three weeks, on August 15, September 4, September 24, October 9, and October 29

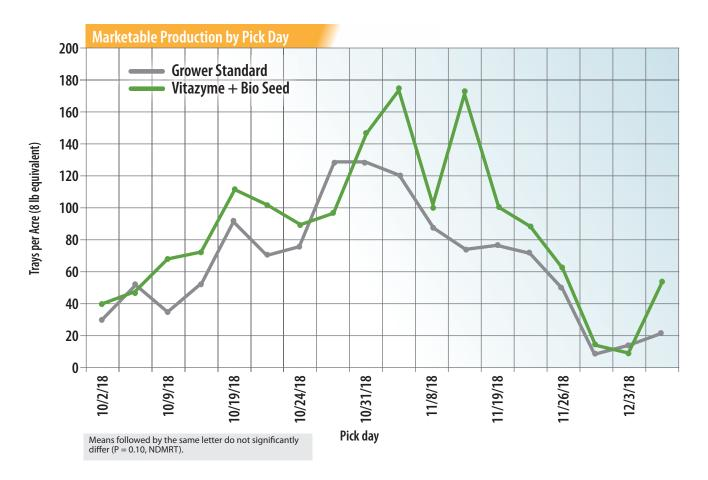
Bio Seed application: 50 grams/acre as a soil drench at planting. Bio Seed is an array of beneficial bacteria and fungi that populate the root zone of plants.

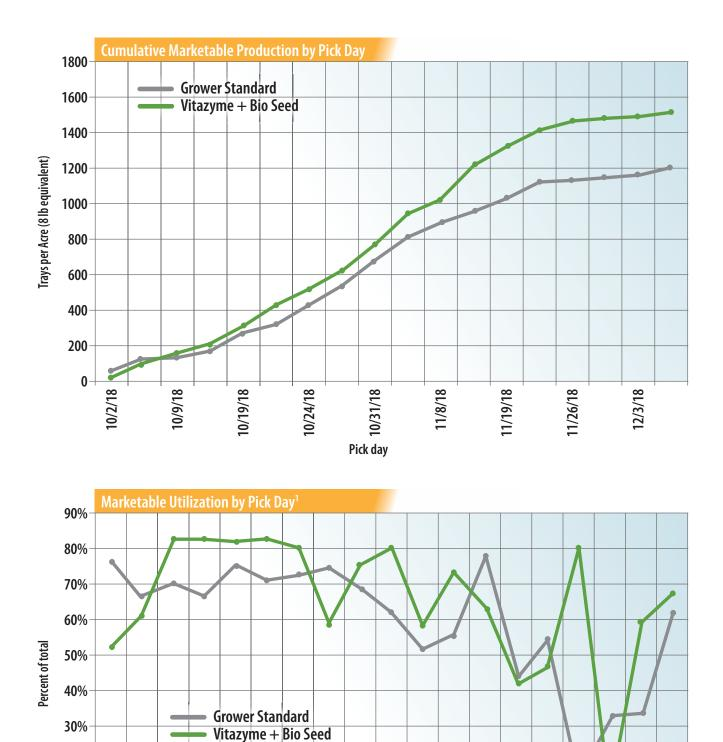
Canopy coverage results: no significant difference

Plant size results: no significant difference

Leaf chlorophyll values: as measured by a Minolta SPAD Meter, no significant difference

Yield and income results: The berries were picked 18 times during the trial period. Berry weight did not vary significantly between the two treatments during this period.





As can be seen in the graph, there was a strong tendency for the berries treated with Vitazyme and Bio Seed to be more marketable than the control berries.

10/31/18

Pick day

11/8/18

11/19/18

11/26/18

12/3/18

10/24/18

20%

10%

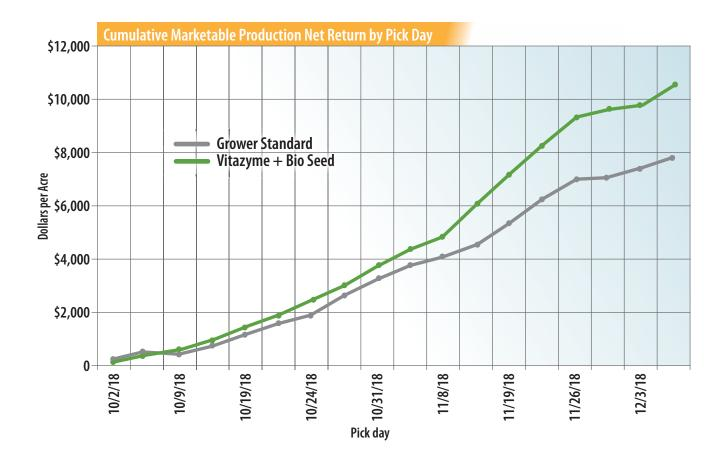
0%-

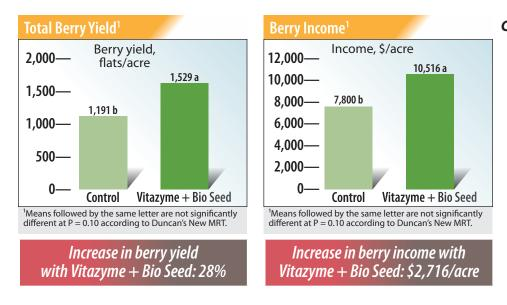
10/2/18

10/9/18

¹Percent of total picking that was marketable.

10/19/18





With added costs of about \$76/acre with Vitazyme and Bio Seed, the added profit is \$2,640/acre, giving a cost: benefit ratio of 35:1.

Conclusions: This small plot strawberry trial in California, using Vitazyme and Bio Seed in a root drench at planting, plus five Vitazyme applications on the leaves and soil every three weeks, showed excellent increases in berry yield over the course of the trial. While chlorophyll, canopy coverage, and plant size did not vary significantly between the two treatments, the yield increased by 28% with these two products, which led to an excellent income increase of \$2, 716/acre (cost: benefit of 35:1). The percentage of marketable berries also was higher in most cases for the Vitazyme + Bio Seed treatment These results show the great value of these two products used in combination for strawberry production in California.

Vitazyme Field Tests for 2017

Strawberries A Thesis: Induction of Resistance to Gray Mold (Botrytis Cinerea)



Researcher: Lucera Berenice Fernandez Alejandrez

Research institution : University of Guanajuato, Mexico, in cooperation with the University of Almeria, Spain

Degree objective: International Masters in Protected Agriculture (MIAP)

Location: Guanajuato, Mexico Variety: Fragaria sp., variety Fortuna Experimental design: A small-plot,

replicated experiment was conducted in Irapuato, Guanajuato, México, in order to study the possible induction of resistance to Gray Mold (Botrytis sp.) in strawberries (Fragaria sp.), var. Fortuna, by a mixture of brassinosteroids + triacontanol + beta-vitamins (Vitazyme) and with the fungicide iprodione (Rovral WP 50), alone and combined. Evaluations were made of Botrytis

incidence, Brix and firmness of the fruit, yield, and income. Fertilization: Unknown

Vitazyme application: Either 0.5, 1.0, or 1.5 liters/ha were

applied at 15-day intervals to the leaves.

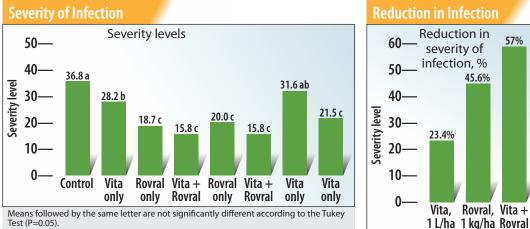
Rovral application: Either 1.0 or 1.5 liters/ha were applied to the leaves at 15-day intervals.

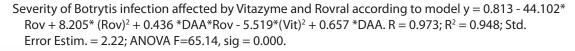
Treatment	Vitazyme*	Rovral*
	liters/ ha	kg/ha
1. (Control)	0	0
2. (Vita only)	1.0	0
3. (Rovral only)	0	1.0
4. (Vita + Rovral)	1.0	1.5
5. (Rovral only)	0	1.5
6. (Vita + Rovral)	1.0	1.0
7. (Vita only)	0.5	0
8. (Vita only)	1.5	0

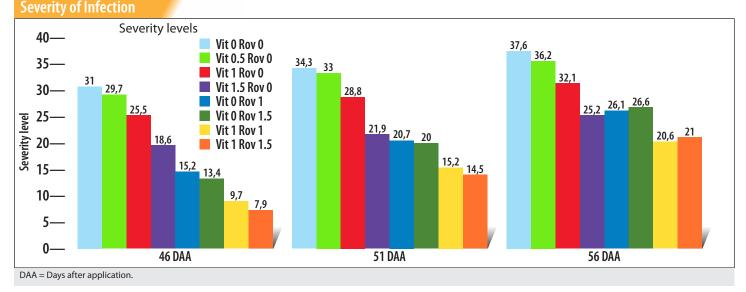
Botrytris infection results:



Strawberries are sucsceptible to fungal diseases under the right conditions, but Vitazyme is able to help the plant combat this problem through better nutrient uptake and improved plant health.

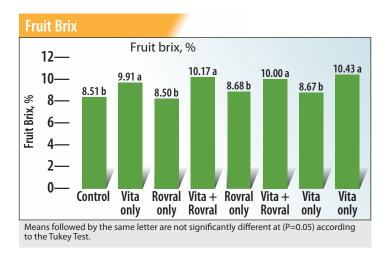


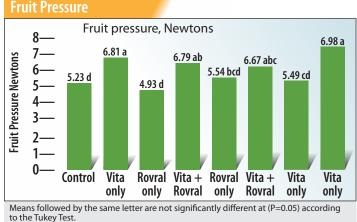




Both Vitazyme and Rovral had highly significant effects on the severity of Botrytis infection, as well as the incidence of it (data not shown). The best reductions in infection were with both products applied, as shown by the multiple regression analysis above.

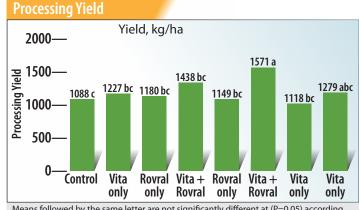
On the other hand, the effect of Rovral (both on incidence and on severity) was influenced by the DAA or interval between application and evaluation. Thus in Rovral alone, the difference between 1.5 kg/ha and the Absolute Control (without Rovral and Vitazyme) changed from 35.3% in the initial evaluation at 46 DAA (66-30.7) to only 10.7% in the third evaluation at 56 DAA (66-55.3) while in severity the difference between Rovral 1.5 kg/ha and the Absolute Control remains constant during three evaluations-intervals (DAA), which shows a more lasting effect on the disease in Vitazyme than in Rovral. Thus, with Vitazyme, in the three evaluations the difference is 16.8% in incidence (66-49.2), and in severity is 12.4% (31-18.6; 34.3-21.9; and 37.6-25.2). **Brix and firmness results:**



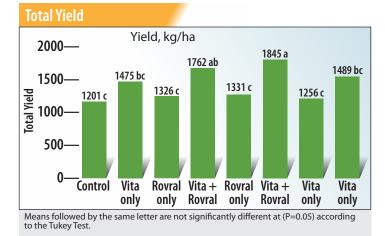


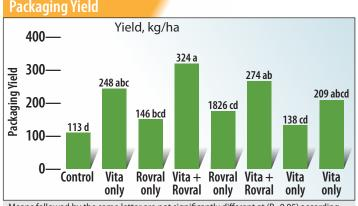
Vitazyme alone, at manufacturer-recommended rates of 1 and 1.5 L/ha (Treatments 2 and 8, respectively), increased significantly both the Brix or % of soluble solids (mean increase over the control or rate zero of 1.40 and 1.92 percentage points), as well as fruit firmness in 1.58 and 1.74 Newtons, respectively, which represents a marked improvement in fruit quality, while Rovral had no effect whatsoever on these two parameters, at any rate.

Yield results:



Means followed by the same letter are not significantly different at (P=0.05) according to the Tukey Test.





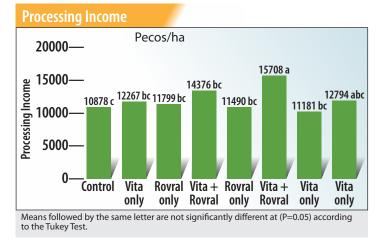
Means followed by the same letter are not significantly different at (P=0.05) according to the Tukey Test.

Total Yield Increase
<i>Vitazyme, 0.5 L/ha+5%</i>
Vitazyme 1.0 L/ha+23%
<i>Vitazyme, 1.5 L/ha</i> +24%
<i>Rovral, 1.0 kg/ha</i> +10%
<i>Rovral, 1.5 kg/ha</i> +11%
Vita (1.0) + Rovral (1.0) +54%
Vita (1.0) + Rovral (1.5) +47%

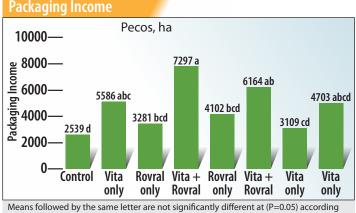
The yield was increased the most by the combined Vitazyme + Rovral treatments (4 and 6), by 47% and 54%, respectively, Vitazyme alone progressively increased berry yield, by up to


24% above the control for the 1.5 liters/ha rate. Rovral alone increased the yield by 10% to 11%. Interestingly, the processing yield showed the fewest significant differences among treatments, while the packaging yield, which included the highest quality berries, showed remarkable differences among treatments. For example, a single 1 liter/ha Vitazyme treatment increased the packaging yield by 119%, while Vitazyme + Rovral increased the yield by 187%.

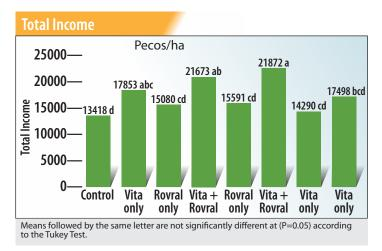




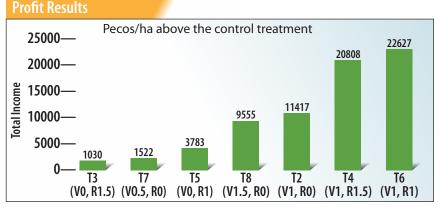
- **Conclusions:** This thesis study with Vitazyme and Rovral fungicide in Mexico, to control Botrytis infection on strawberries, revealed the great power of Vitazyme to control the fungus, as well as improve fruit quality (Brix and pressure). Especially effective was the combination of the two materials. Botrytis incidence and severity were greatly reduced with each product alone, and in combination: 23.4% with Vitazyme, 45.6% with Rovral, and 57.0% when combined. Regression analyses showed highly effective reduction of infection and severity, especially with the combined products. Fruit Brix was significantly increased by Vitazyme—up to 1.92 points higher with 1.5 liter/ha—and by the combined products as well, and fruit pressure followed a similar pattern being 1.75 Newtons higher for the 1.5 liter/ha Vitazyme treatment. Only the low Vitazyme treatment (0.5 liter/ha) and both Rovral treatments showed no quality parameter improvements.
- Yields of the Vitazyme treatments were increased by up to 24%, while Rovral alone boosted the yield by 10 to 11%, but the products applied together gave a 47 to 54% total yield boost. The packaging yield was especially, and significantly, enhanced by Vitazyme at 1.0 liter/ha and the two products applied together.
- Finally, income was increased dramatically by Vitazyme at 1.5 liters/ha (9555 pecos/ha) and 1.0 liter/ha (11417 pecos/ha), but even more dramatically the yield was boosted by the combined Vitazyme and Rovral, at 20808 to 22627 pecos/ha. Especially noteworthy in this study is the observation that Rovral did not improve berry quality apart from Vitazyme, nor did it improve the yield nearly as much as Vitazyme alone. This study proves the great efficacy of Vitazyme, alone or combined with a fungicide, to control Botrytis fungi in strawberries, and thus greatly improve crop yield, quality, and net profits for the grower.







Profit results: The net profit for each treatment was calculated using the following values.	ltem	Cost
	Vitazyme	530 pecos/liter
	Rovral	812.60
	Labor	100 pecos/ha



Vital Earth Resources 706 East Broadway, Gladewater, Texas 75647 (903) 845-2163 FAX: (903) 845-2262

2013 Crop Results

Vitazyme on Strawberries

<u>Researchers</u>: Eng. Agustin Medinilla, Jr., and Juan Carlos Diaz, Ph.D.

Farmer: Eng. Agustin Medinilla, Fortuna Farm

Location: Tlajomulco de Zuniga Municipality, Jalisco, Mexico *Soil type*: sandy

Variety: Albion *Planting date*: August 27, 2012

<u>Experimental design</u>: Five strawberry tunnels of 540 m^2 each were treated with Vitazyme, and 75 tunnels were left untreated to serve as controls. The objective of the study was to evaluate the effects of Vitazyme on strawberry yield.

1. Control

2. Vitazyme

Fertilization: unknown

<u>Vitazyme application</u>: 0.75 liter/ha applied twice, using a sprayer having 300 ml of product in 200 liters of water, at 500 liters/ha output

<u>*Pesticide applications*</u>: Diazinon, sulfur, and Neem extract sprayed weekly for insect and disease control <u>*Yield results*</u>: Berries were picked every two days. Results given below are approximations of actual yield results.

Treatment	Yie	ld*	Yield change	.000 -	1	
	kg/ tunnel	kg/ha	kg/ha	,000	Berry yield,	
Control	10	200	_	800 -	kg/ha	
Vitazyme	40	800	600 (+300%)	600		100
*Vitazyme tunnels totalled 4.05 ha	(5) totalled 0.27 h	a, and the co	ontrol tunnels (75)	400		
				200 -		
	se in bei			0 4	Control	Vitazym

Vitazyme: 300%

<u>*Growth results*</u>: Vitazyme treated strawberries had the following characteristics compared to the untreated control:

- Many more flowers
- Much larger fruit
- Very little red spider mite (Tetranichus urticae) infestation

<u>Conclusions</u>: A strawberry trial in plastic tunnels in Jalisco, Mexico, showed that Vitazyme, applied foliar two times during the growing season, greatly increased flowering and fruit size, while reducing red spider mite damage. The result was a 300% increase in berry yield from a very minor input cost, proving the great efficacy of this program for strawberry production in Mexico.

Vital Earth Resources

706 East Broadway, Gladewater, Texas 75647 (903) 845-2163 FAX: (903) 845-2262

2003 Crop Results

Vitazyme on Strawberries

Researcher: Danny Hicks and Daniel Galt, Ph.D.

Research organization: Hulst Research Farm Services, Inc., Hughson, California

Variety: Seascape

Soil type: unknown

Experimental design: A field area divided into eight plots 5 by 25 feet, in a randomized complete block design, was established to investigate the effects of Vitazyme and an untreated control on the yield and quality of strawberries. Four replicates were used.

1. Control

2. Vitazyme

Fertilization: unknown

<u>Vitazyme treatments</u>: Vitazyme was applied at 13 oz/acre over the leaves and soil of the appropriate plots on April 29, May 13, and May 27, 2003. A CO_2 -charged backpack sprayer was used with a 5-foot boom and three TeeJet 8003 flat fan nozzles, at 30 psi and 50 gallons/acre.

<u>Weather</u>: Weather during this study turned exceptionally hot, effectively stopping fruit set by late May. Four days in the mid-90s during the third week of May slowed fruit set, and three days in the high 90s during the last week of May, ended fruit set. Then a 100°F temperature on June 3 was followed by lower temperatures in the mid-80s for two weeks. This cooler weather initiated flowering and fruit set again so a final berry weight was taken on June 11. According to the researchers, "Since all six berry weight events favored Vitazyme, a late spring with 'regular' temperatures could have resulted in lower variability across the trial, and samples taken on a weekly basis in such a case should result in greater measurable differences."

<u>Yield and quality. and plant results</u>: Berry weights were taken on May 13, 16, 20, 23, 27, and June 13, 2003. All marketable fruit was included in the totals, defined as berries having at least 50% red color, less all culls (those that were rotted, bird damaged, or insect damaged). At the final harvest on June 13 the degree of brix was determined on ten berries from each plot, using a Bausch and Lomb refractometer. On June 17, plants (with roots) from each plot were harvested and divided into tops and roots. Analysis of Variance was calculated for all data using P = 0.10 as the level of significance.

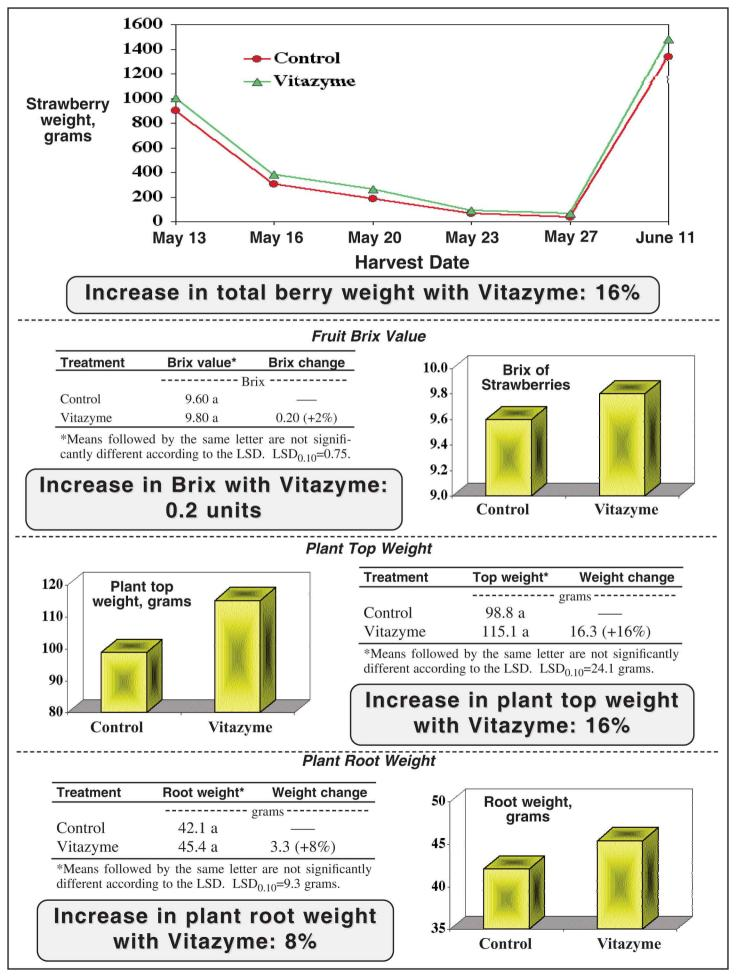
Treatment	May 13	May 16	May 20	May 23	May 27	June 11	Total**
				grams-			
Control	900.0 a	305.0 b	185.0 b	66.8 a	33.0 a	1,340.0 a	2,829.8 a
Vitazyme	1,005.0 a	380.0 a	262.0 a	91.0 a	65.2 a	1,480.0 a	3,283.2 a
Change	105.0 (+12%)	75.0 (+25%)	77.0 (+42%)	24.2 (+36%)	32.2 (+98%)	140.0 (+10%)	453.4 (+16%)
LSD _{0.10}	325.3	67.4	64.1	27.3	69.3	644.4	499.7

Harvested Berry Weights*

*Treatment means are not significantly different at P=0.10 if letters are the same, according to the Tukey-Kramer

Test.

**This difference is significant at P=0.11, a level at which considerable confidence may be placed



<u>Conclusions</u>: This replicated strawberry trial in California proved that Vitazyme, applied to the leaves and soil, is capable of increasing the growth, yield, and quality of strawberries. In particular, the following points are emphasized:

- Harvested berry weight was increased 16%. The report said, "While this difference is not significant at the 0.10 level of significance, it would be significant at approximately the 0.11 level."
- Fruit brix was elevated by 0.2 unit, meaning the fruit was somewhat sweeter.
- Top growth of the plants was increased by 16%.
- Root growth of the plants was increased by 8%.

Vitazyme can assist strawberry growers to increase yields and quality to a substantial degree, and to increase income as well. According to the researcher, "Even though the combined sample weights of the Vitazyme plots weren't statistically superior to those of the untreated control [though the trial was significant at P=0.11], farmers would use any product resulting in a 16% increase in yield." *Income projections*:

Typical returns in *California coastal areas*, assuming a 12 ton/acre crop, with the harvest spread evenly throughout the growing season

No Vitazyme					
Season and market	Production*	Price**	Total income		
	lb/acre	\$/lb	\$/acre		
Early-season fresh	8,000	1.25	10,000		
Mid-season fresh	8,000	0.84	6,720		
Late-season fresh	8,000	0.28	-2,240-		
		Total	18,960		

*Assuming the production is relatively uniform throughout the year.

**Early-season fresh: \$10.00/8 lb flat; mid-season fresh: \$6.75/8 lb flat; Late-season fresh: \$0.28/lb.

Plus Vitazyme

Season and market	Production*	Price**	Total income
	lb/acre	\$/lb	\$/acre
Early-season fresh	9,280	1.25	11,600.00
Mid-season fresh	9,280	0.84	7,795.20
Late-season fresh	9,280	0.28	2,598.40
		Total	21,993.60

*Assuming the production is relatively uniform throughout the year. Production is based on yields obtained by Hulst Research in 2003, which showed a 16% yield increase.

**Early-season fresh: \$10.00/8 lb flat; mid-season fresh: \$6.75/8 lb flat; Late-season fresh: \$0.28/lb.

Increase with Vitazyme: \$3,033.60/acre

Typical returns in the northern San Joaquin Valley, assuming a 4.5 ton/acre crop, with the harvest spread evenly over the growing season

	NO VITAZYM	le	
Season and market	Production*	Price**	Total income
	lb/acre	\$/lb	\$/acre
Early-season fresh	3,000	1.25	3,750
Mid-season fresh	3,000	0.84	2,520
Late-season fresh	3,000	0.28	840
	~	Total	7,110

La Mitana

*Assuming the production is relatively uniform throughout the year.

**Early-season fresh: \$10.00/8 lb flat; mid-season fresh: \$6.75/8 lb flat; Late-season fresh: \$0.28/lb.

Plus vitazyme				
Season and market	Production*	Price**	Total income	
	lb/acre	\$/lb	\$/acre	
Early-season fresh	3,480	1.25	4,350.00	
Mid-season fresh	3,480	0.84	2,923.20	
Late-season fresh	3,480	0.28	974.40	
		Total	8,247,60	

*Assuming the production is relatively uniform throughout the year. Production is based on yields obtained by Hulst Research in 2003, which showed a 16% yield increase.

**Early-season fresh: \$10.00/8 lb flat; mid-season fresh: \$6.75/8 lb flat; Late-season fresh: \$0.28/lb.

Increase with Vitazyme: \$1,137.60/acre

Vital Earth Resources

706 East Broadway, Gladewater, Texas 75647 (903) 845-2163 FAX: (903) 845-2262

2000 Crop Results

Vitazyme on Strawberries

Grower:SaechowResearcher:Kumen MeservyLocation:Variety:unknownPlanting date:fall of 1999Experimental design:Two fields of 2 and 3 acres of a strawberry operation were used for this study.One was

2. Vitazyme (Field C, 3 acres)

treated with Vitazyme and the other left untreated.

1. Control (Field A, 2 acres)

Fertilization: the same for both fields

Irrigation: the same for both fields

Pesticides: the same for both fields

Vitazyme treatment: 13 oz/acre sprayed two times

<u>Yield results</u>: Actual yields are proprietary, though the increase with Vitazyme was allowed to be released.

Yield increase with Vitazyme: 140 cases/acre

Income results: Value per case of strawberries: \$12.00

Income increase with Vitazyme: \$1,680.00/acre

Plant growth observations:

Grower's comments:

"The plants of Field C [with Vitazyme] were generally healthier."

"The treated berries, even after chemical applications, were **much sweeter** than the controls." Researcher's comments:

"The application of crop protection chemicals will usually reduce the Brix levels of most crops by 4 to 10 Brix points. **These Vitazyme treated strawberries were exceptionally sweet, even after the application of chemicals to control powdery mildew!** Other Vitazyme dealers who received Saechow berries felt that the quality and flower were outstanding, the best in Northern California.