### Sugar Beets with Vitazyme Bio application

VIAZYME ANNO 12

**Researcher:** V. V. Plotnikov **Research organization:** Agro Expert International, Kaharlyk, Ukraine, and Plant Designs International, Rochester, New York

**Location:** SE DG Oleksandrivske, Haisyn District, Vinnytsia Region, Oleksandrivka Village, Ukraine; central Ukraine (440-590 mm of precipitation per year)

**Variety:** LaGioconda

Planting date: March 29, 2023
Planting rate: 120,000 seeds/ha
Previous crop: winter wheat
Tillage: disking to 6-8 cm, plowing
to 30-32 cm, harrowing, pre-plant
tillage to 2-3 cm with a combined
Europack unit

**Soil type:** Mollisol (4.0% organic matter)



The Vitazyme Bio treated sugar beets are clearly larger at this stage of the growth cycle, which ultimately gave a sugar yield increase of 23% above the untreated control.



The Vitazyme Bio treated sugar beets on the right are darker green and leafier that the control sugar beets on the left, after severe hail damage in July.

**Experimental design:** A sugar beet field was divided into an untreated control area and a Vitazyme Bio area to evaluate the effects of this biostimulant on the yield of beets and sugar. Because of hail damage in July, crop recovery was also evaluated.

### **①** Control **②** Vitazyme Bio

**Fertilization:** Manure at 60 tons/ gas was applied the fall of 2022, giving about 300-150-360 kg/ha of N-P<sub>2</sub>O<sub>5</sub>-K<sub>2</sub>O. Also, 140 kg/ha of N was applied pre-plant.

**Vitazyme Bio application:** 1 liter/ha sprayed on the leaves and soil at BBCH 34, on June 16, 2023

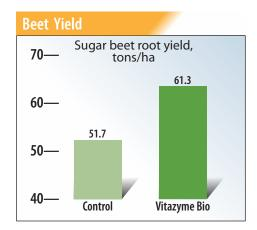
#### **Yield results:**

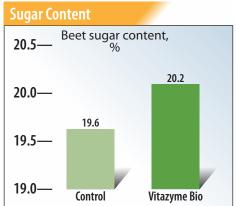
Treatment	Root yield	Yield change	Sugar content	Sugar yield	Yield change
	tons/ha	tons/ha	%	tons/ha	tons/ha
1. Control	51.7	_	19.6	10.1	_
2.Vitazyme	61.3	9.6 (+19%)	20.2	12.4	2.3 (+23%)

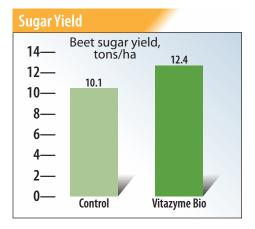
Increase in beet root yield with Vitazyme Bio: 19%

Increase in sugar content with Vitazyme Bio: 0.6 percentage-point

Increase in sugar yield with Vitazyme Bio: 23%







**Income results:** The 2.3 ton/ha (+23%) sugar yield increase netted the farmer \$628/ha more income. **Plant recovery after hail damage:** On July 26, 40 days after Vitazyme Bio Application, a severe hail storm destroyed 40% of the leaf surfaces of the plants. An inspection of the plants on August 4, 9 days after the storm, revealed that the Vitazyme Bio treated plants had recovered much better than had the untreated control plants.

**Conclusions:** A field-scale sugar beet trial in central Ukraine compared an untreated control with Vitazyme Bio applied at the BBCH 34 growth stage at 1 liter/ha. The resulting beet yield was increased by 19% with Vitazyme Bio. Beet sugar and total sugar yield were also increased by Vitazyme Bio (0.6 percentage-point and 23%, respectively. These excellent increases were indicative of the rapid recovery of the hail damaged plants with Vitazyme Bio compared to the untreated plants, showing the great value of this program for sugar beet farmers in central Ukraine.

### Sugar Beets with Vitazyme application

**Researcher:** V.V. Plotnikov

**Research organizations:** Plant Designs International, Rochester, New York, and Agro Expert International,

Kaharlyk, Ukraine

**Location:** PE "Zakhidnyy Buh", Zolochiv District, Lviv Region, Rozvoryany Village, Ukraine; central Ukraine (440 to 590 mm of rain per year)

Variety: Pitbull

**Planting date:** April 26, 2019 **Planting rate:** 130,000 seeds/ha **Previous crop:** winter wheat

**Tillage:** disking to 10-12 cm, deep tillage to 28-30 cm (Horsch Tiger without reservoir turnover), pre-sowing

tillage (Europak combined unit)

**Experimental design:** A sugar beet field in central Ukraine was divided into an untreated control portion and Vitazyme treated portion of the field, using two foliar spays, to determine the effect of the product on sugar beet yield and sugar content.



There is no question in this photo from Ukraine of the effects of Vitazyme to increase leaf area, and dramatically increase root volume, usually without reducing the sugar content of the beets.



**Fertilization:** 140-120-160 kg/ha of N-P<sub>2</sub>0<sub>5</sub>-K<sub>2</sub>0 in the fall of 2018; 40 kg/ha of N before planting

Vitazyme application: 0.5 liter/ha sprayed on the leaves and soil two times; June 6 and June 26, 2019

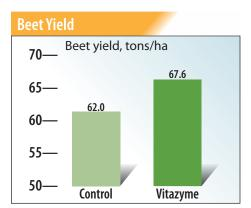
#### Yield and sugar results:

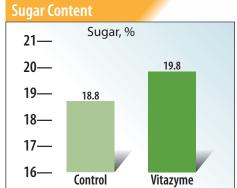
Treatment	Beet yield	Yield change	Sugar content	Content change	Sugar yield	Yield change
	tons/ha	tons/ha	%	%	tons/ha	tons/ha
1. Control	62.0	_	18.8	_	11.7	_
2. Vitazyme	67.6	5.6 (+9%)	19.8	1.0 (+5%)	13.4	1.7 (+15%)

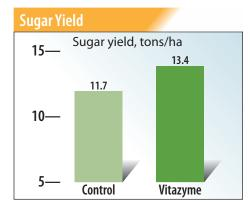
*Increase in beet yield with Vitazyme: 9%* 

*Increase in sugar content with Vitazyme:5% (1.0 percentage point)* 

Increase in sugar yield with Vitazyme: 15 %







**Income results:** The extra beet sugar increase of 1.7 ton/ha produced an extra net income of \$194/ha.

**Conclusions:** This field-scale sugar beet trial in Ukraine, using two 0.5 liter/ha foliar/soil sprays, produced 9% beet weight, 1.0 percentage-point, and 15% sugar yield increases in central Ukraine in 2019. These improvements resulted in a \$194/ha increase in net income, illustrating the viability of Vitazyme for sugar beet production.

#### Sugar Beets with Vitazyme application





Sugar beets treated with Vitazyme in-furrow, and then twice more along with fungicide applications (on the right), produced a small yield increase but a sizable 0.84% increase in sugar.



The Vitazyme treated sugar beets show greater leaf and root development at this stage of growth, which led to a 0.84% sugar increase, giving a 0.278 ton/acre sugar yield increase, which was 6% greater than the control.

**Researcher:** Matthew Huhnerkoch Location: Huhnerkoch Farms, Belview, Minnesota

Variety: Beta 9475 Planting date: May 15 and 16, 2019 Soil type: unknown

**Experimental design:** A sugar beet field was partially treated with Vitazyme, the rest of the field left untreated to serve as a control, to determine the effect of the product on beet yield and sugar content.

#### 1 Control 2 Vitazyme

**Fertilization:** fall of 2018, 50-0-0-24 lb/acre of N-P<sub>2</sub>0<sub>5</sub>-K<sub>2</sub>0-S, plus hog manure at 3,200 gallons/acre to give 65-20-80 lb/acre of N-P<sub>2</sub>0<sub>5</sub>-K<sub>2</sub>0.

**Vitazyme application:** (1) in-furrow at 12.8 oz/acre at planting; (2) with a fungicide application at 12.8 oz/acre in late July; (3) with a fungicide application at 12.8/acre in mid-August

**Weather for 2019:** extremely wet spring delayed planting, a wet June inhibited growth, and July, August, and September were fairly normal in terms of rainfall and temperature

Harvest dates: October 14 to 19, 2019

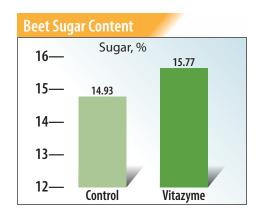
Yield results: A load of sugar beets from each treatment was harvested and weighed, and the sugar content was determined.

Treatment	Beet yield	Yield change	Sugar content	Sugar change	Sugar yield	Sugar change
	tons/acre	tons/acre	%	%	tons/acre	tons/acre
1. Control	30.06	_	14.93	_	4.488	_
2. Vitazyme	30.22	0.16 (+1%)	15.77	+ 0.84	4.766	0.278 (+6%)

### Increase in sugar yield with Vitazyme: 6%

#### Increase in beet sugar content with Vitazyme: 84 %-points

**Conclusions:** As a result of Vitazyme use on a sugar beet field in southern Minnesota, the best yield was nominally increased, but the sugar content of the beets was improved by 0.84 percentage points. This led to a total sugar yield increase of 6% revealing the great value of this program to improve the sugar yield of beets.



### Sugar Beets with Vitazyme application

O16

**Researcher:** V. V. Plotnikov **Research institution:** Agro Expert International, Vinnytsya, Ukraine

**Location:** Farming Enterprise

Shyrokostup, Subivka Village, Kaharlyk District, Kyiv Region, Ukraine

Variety: Daria KWS

**Planting date:** October 2, 2015 **Seeding rate:** 100,000 seeds/ha **Soil type:** podzolized Chernozem

(3.2% organic matter)

**Cultivation:** disking to 6-8 cm, plowing to 25-27 cm, harrowing, and

cultivation to 4-5 cm *Rainfall:* 500-550 mm

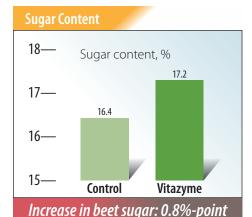
**Experimental design:** A sugar beet field was divided into Vitazyme treated and untreated areas, with the objective of determining the effect of this product on the yield and quality (sugar content) of the beets.



**Fertilization:** 100 tons/ha of manure the fall of 2015; 60-60-60 kg/ha of  $N-P_2O_5-K_2O$  pre-plant; 120 kg/ha at N sidedressed

**Vitazyme application:** 1.0 liter/ha sprayed on the leaves and soil on June 21, 2016

#### **Quality results:**

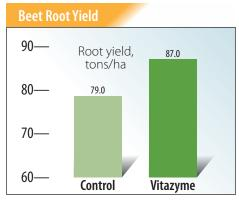


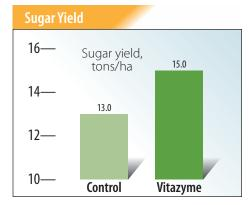


Sugar beets growth in Ukraine have consistently shown superb responses to Vitazyme, as shown in this sampling.

#### Yield results:

Treatment	Beet yield	Yield change	Sugar yield	Yield change
	tons/ha	tons/ha	tons/ha	tons/ha
Control	79.0	_	13.0	_
Vitazyme	87.0	8.0 (+10%)	15.0	2.0 (+15%)





**Income results:** Vitazyme increased net profit by 258 USD/ha.

**Conclusions:** A sugar beet trial in Ukraine, using 1.0 liter/ha of Vitazyme applied mid-season, revealed excellent responses in terms of beet yield (10%), sugar content

Increase with Vitazyme

Beet yield.....+10%
Sugar yield....+15%

of the beets (+ 0.8 %-point), and consequently total sugar yield (+ 15%). These results point towards the great value of this program for benefitting sugar beet growers in Ukraine, in particular in terms of increased net profit.

### Sugar Beets A Summary of two Field Trials in Ukraine

Both trials were organized by V.V. Plotnikov, Ph.D., to determine the yield and profit-improving potential of Vitazyme. Fields were divided into Vitazyme treated and control areas.

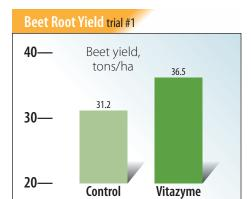
**1.** Conducted by Agricultural LLC "Nyva" at Ulianivs'kyi District, Kirovohrad Region, Kamianyi Brid Village, Ukraine, on a podzolized chernozem soil (3.3% organic matter).

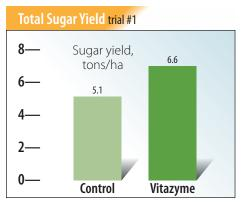
Variety: Olimpiada hybrid
Seeding rate: 100,000 seeds/ha
Planting date: April 25, 2015
Previous crop: winter wheat
Cultivation methods: disking to 8 cm,

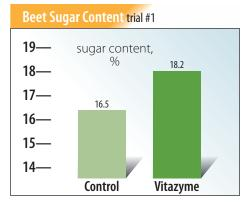
plowing to 27 cm, cultivation to 4 cm *Fertilization:* 45 kg/ha N, 45 kg/ha P<sub>2</sub>O<sub>5</sub>, 45 kg/ha K<sub>2</sub>O in the fall of 2014; 70 kg/ha pre-plant incorporated in 2015

Vitazyme application: 1 liter/ha sprayed on the leaves and soil on June 18, 2015, together with 2 liters/ha of Wuxal Boron

**Results:** (See bar charts to the right)







# Increase with Vitazyme Beet root yield...5.3 tons/ha (+17%) Sugar content.......1.7 %-points Sugar yield......1.5 tons/ha (+29%) Profit ......3,359 UAH/ha

**2.** Conducted by Agricultural LLC "Romaniv" at Luts'kyi District, Volyn' Region, Romaniv Village, Ukraine, on a gray podzolic soil (1.8% organic matter).

Variety: Boruta hybrid

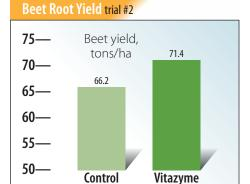
**Seeding rate:** 100,000 seeds/ha **Planting date:** April 28, 2015 **Previous crop:** winter wheat **Cultivation methods:** disking to 8 cm,

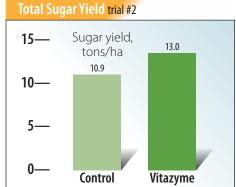
plowing to 27 cm, cultivation to 4 cm **Fertilization:** 40 tons/ha of manure the fall of 2014 and plowed in; 60 kg/ha N, 60 kg/ha  $P_2O_5$ , 60 kg/ha  $K_2O$  the spring

of 2015 and incorporated **Vitazyme application:** 1 liter/ha sprayed on the leaves and soil on

June 21, 2015

**Results:** (See bar charts to the right)

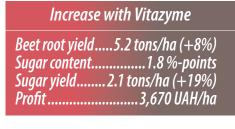






Vitazyme

Control



# Sugar Beets A Summary of two Field Trials in Ukraine cont.

**Conclusion:** This pair of Ukranian Vitazyme studies, using 1liter/ha applications, proved that both beet root yield and sugar content were increased, and thus total sugar yield. Average increases were 12.5% for beet yield, 1.75 percentage-

points for sugar content, and 24% for sugar yield. Profit improved an average of 3,515 UAH/ha, to show the great viability of this program for Ukrainian agriculture.

Location	Beet yield	Sugar content	Sugar yield	Profit
	%	%-points	%	UAH/ha
Central Ukraine (500-550 mm ppt.)				
"Nyva" — Kamianyi Brid	17	1.7	29	3,359
Western Ukraine (650-700 mm ppt.)				
"Romaniv" — Romaniv	8	1.8	19	3,670
Mean	12.5	1.75	24	3,515

### Vita Earth 2015 Crop Results

### Sugar Beets with Vitazyme application

**Researchers:** James Anderson and Paul

W. Syltie, Ph.D.

**Farmer cooperator:** Mike Stamer, Stamer Farms, Inc., Willmar, Minnesota

**Location:** Barrett, Minnesota

Variety: Crystal 018

Planting date: April 15, 2015
Seeding rate: 58,800 seeds/acre
Soil type: silty clay loam, but variable
Experimental design: A 250-acre
sugar beet field in western Minnesota
was divided into Vitazyme treated and
untreated areas in an effort to evaluate
the effects of this product on sugar beet
and sugar yield.

### 1 Control 2 Vitazyme


**Fertilization:** nitrogen balanced to 200 lb/acre across the field according to soil organic matter level: sulfur balanced to 16 to 36 lb/acre, also according to soil organic matter level

Vitazyme application: 13oz/acre applied in-furrow at planting.

Harvest date: October 10 to 20, 2015



The treated beets produced from 8 to 11% more sugar per acre, while having only a slightly reduced sugar content; beet nitrate was reduced.



Sugar beets in a split-field trial in Minnesota showed that Vitazyme (right) produced bigger beets and more sugar yield.

# Sugar Beets with Vitazyme application cont.

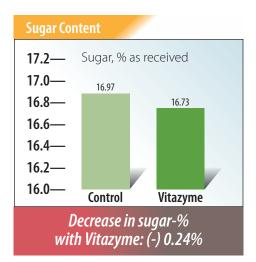
**Yield results:** Eleven samples of beets were dug from 10-foot row lengths on each side of the treatment dividing line, giving 22 total samples, on September 22, 2015. Three control and three treated samples were sent to Minnesota Valley

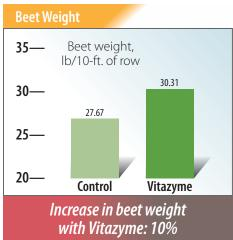
Testing Laboratories, Inc., in New Ulm, Minnesota, and the remaining 16 samples, half control and half treated, were sent to the Southern Minnesota Sugar Beet Coop laboratory at Belview, Minnesota.

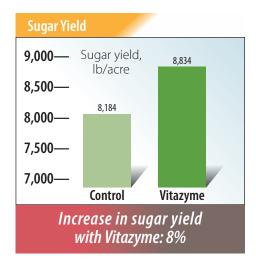
	Barrett Field, Minnesota Valley Testing labs								
Treatment		<b>Moisture</b> (as received)	Sugar content <sup>a</sup> (as received)	Sugar content (dry)	<b>Beet weight</b> a (as received)	Sugar yield	Sugar yield <sup>a</sup>		
		%	g/100g	g/100g	lb/10ft	lb/10ft	lb/acre		
Control	1	78.5	16.80	78.14	27.96	4.70	8,190		
	2	77.4	16.90	74.78	25.44	4.30	7,493		
	3	78.0	17.20	78.18	29.60	5.09	8,869		
	Mean	77.9	16.97 a	77.03	27.67 a	4.70	8,184 b		
Vitazyme	1	78.5	17.40	80.93	29.04	5.05	8,799		
	2	78.3	15.80	72.81	30.06	4.75	8,277		
	3	78.6	17.00	79.44	31.84	5.41	9,427		
	Mean	78.5	16.73 a	77.73	30.31 a	5.07	8,834 a		
Change			-0.24%	+0.70%	+2.64 lb/10ft (+10%)		+650 lb/acre (+8%)		

 $^{\mathrm{a}}$  Means followed by the same letter are not significantly different at P=0.10.

Beet weight: F-value=6.45; Probability>F=0.1263: Standard error=1.033 Sugar content: F-value=0.23; Probability>F=0.6815; Standard error=0.350 Sugar yield: F-value=90.3; Probability>F=0.0109; Standard error=366.3







### Vita Earth 2015 Crop Results

### Sugar Beets with Vitazyme application cont.

Barrett Field, Southern Minnesota Sugar Beet Coop								
Treatment	Beet number <sup>a</sup>	Beet weight	Sugar Content	Nitrate	Sugar yield	Sugar yield		
		lb/10ft	%	ppm	lb/10ft	lb/acre		
Control-1	17	23.57	16.32	33	3.85	6,708		
Control-2	13	26.67	15.77	36	4.21	7,336		
Control-3	18	26.59	16.68	27	4.44	7,736		
Control-4	16	23.65	16.92	22	4.00	6,970		
Control-5	18	27.73	16.87	29	4.68	8,154		
Control-6	16	28.25	16.66	98	4.71	8,207		
Control-7	16	25.68	16.45	109	4.22	7,353		
Control-8	22	28.84	16.37	29	4.72	8,224		
Mean	17.0 a	26.37 b	16.51 a	47.9 a	4.35 a	7,586 b		
Vitazyme-1	22	32.32	16.20	24	5.22	9,095		
Vitazyme-2	24	31.28	15.90	35	4.97	8,660		
Vitazyme-3	22	31.64	15.96	34	5.05	8,799		
Vitazyme-4	19	28.34	16.08	33	4.56	7,945		
Vitazyme-5	16	31.59	15.77	55	4.98	8,677		
Vitazyme-6	20	29.69	16.11	25	4.78	8,329		
Vitazyme-7	24	30.11	16.00	31	4.82	8,398		
Vitazyme-8	19	27.30	16.03	36	4.38	7,632		
Mean	20.8 a	30.28 a	16.01 b	34.1 a	4.85 a	8,442 a		
Change	(+22%)	(+15%)	(-3%)	(-29%)	(+11%)	(+11%)		

 $^{\mathrm{a}}$ Means followed by the same letter are not significantly different at P=0.10.

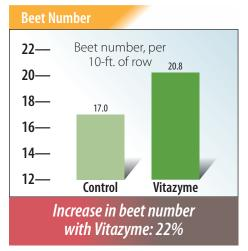
Beet number: F-value=7.91; Probability>F=0.0138; Standard error=0.9425

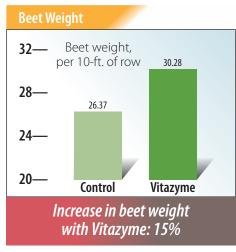
Beet weight: F-value=17.48; Probability>F=0.0009: Standard error=0.6593

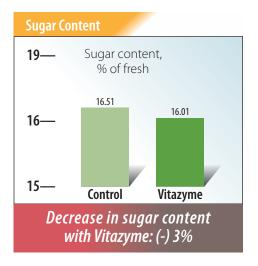
Sugar content: F-value=12.91; Probability>F=0.0029; Standard error=0.0982

Nitrate: F-value=0.25; Probability>F=0.6234; Standard error=0.3098

Sugar yield: F-value=10.31 Probability>F=0.0063; Standard error=188.49

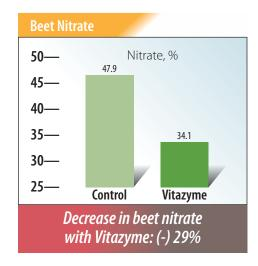


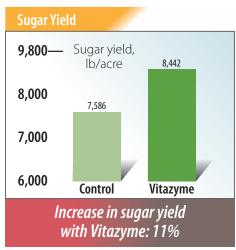




# Vita Earth 2015 Crop Results

# Sugar Beets with Vitazyme application cont.





**Conclusions:** A sugar beet trial near Barrett, Minnesota, using only an infurrow Vitazyme treatment of 1 liter/ ha, produced excellent and significant increases in beet number (22%), root weight (10 to 15%), and sugar yield (8 to 11%), depending upon whether Southern Minnesota Sugar Beet Coop or Minnesota Valley Testing Lab data are used. Beet nitrate content was less with Vitazyme, though not significantly, but the sugar content of the beets was significantly less with Vitazyme at the Sugar Beet Coop lab (-3%), though not at the Minnesota Valley Lab. A sugar yield increase of 8 to 11% is a great boost in production for only a single 13 oz/acre application, and shows the efficacy of this program for sugar beet growers in Minnesota.

706 East Broadway, Gladewater, Texas 75647 (903) 845-2163 FAX: (903) 845-2262

# 2014 Crop Results

# Vitazyme on Sugar Beets

*Farmer*: Michael Stamer, and Darrel Ike (consultant)

<u>Researchers</u>: James Anderson and Darrol Ike <u>Location</u>: Gilsrud-Mandt Farm, Benson, Minnesota

*Variety*: Beta 90RR54 *Planting date*: May 16, 2014

<u>Population</u>: 57,000 seeds/acre <u>Soil type</u>: silt loam <u>Row spacing</u>: 30 inches <u>Experimental design</u>: A uniform sugar beet field was divided into untreated and Vitazyme treated portions, with all other practices the same across the field. The objective of the study was to determine the effect of

the product on the total yield and sugar yield of the beets.

1. Control 2. Vitazyme

Fertilization: 3 gallons/acre of APP starter in-furrow at planting

<u>Vitazyme application</u>: 13 oz/acre at planting with the starter, on May 16

<u>Weather during the growing season</u>: very wet spring followed by favorable rain and temperatures

<u>Weed control</u>: herbicides <u>Fungicides</u>: unknown <u>Harvest date</u>: October 16

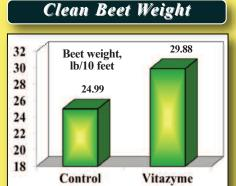
<u>Yield and sugar results</u>: Several 10-foot row sections were dug in late September for both treatments, a few rows away from the dividing line of the trial, and at each end of the field. Each row section was 0.0005739 acre. Most samples were sent to the Southern Minnesota Sugar Beet Cooperative Laboratory, but two samples from each treatment were sent to Minnesota Valley Testing Laboratories, Inc., in New Ulm, Minnesota.

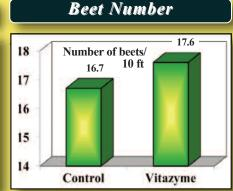
### Southern Minnesota Sugar Beet Cooperative

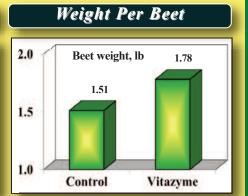
Treatmen	ıt (	Clean weight	Beet number	Weight per beet	Sugar content	Sugar weight	Sugar yield <sup>1</sup>
		1b/10 ft	number/10 ft	lb	%	lb/10 ft	lb/acre
Control	1	21.44	16	1.34	15.50	3.32	5,785
	2	29.86	15	1.99	14.45	4.31	7,510
	3	25.36	19	1.33	15.49	3.93	6,848
	4	17.50	16	1.09	15.57	2.72	4,740
	5	29.64	18	1.65	15.11	4.48	7.806
	6	28.61	17	1.68	14.84	4.25	7,406
	7	23.61	13	1.82	15.96	3.77	6,569
	8	20.63	18	1.15	15.00	4.59	7,998
	9	25.60	17	1.51	15.47	3.96	6,900
	10	27.66	18	1.54	15.77	4.36	7,597
	Mean	24.99	16.7	1.51	15.32	3.92	6,916
Vitazyme	1	30.30	18	1.68	13.95	4.23	7,371
	2	30.79	20	1.54	13.56	4.18	7,284
	3	28.31	18	1.57	15.79	4.47	7,789
	4	29.80	20	1.48	14.06	4.19	7,301
	5	26.87	12	2.49	13.98	3.76	6,552
	6	33.95	24	1.41	14.34	4.86	8,469
	7	30.45	15	2.03	13.68	4.17	7,266
	8	28.56	14	2.04	13.86	3.96	6,900
	Mean	29.88	17.6	1.78	14.15	4.23	7,367
	F-value	11.57	0.58	3.82	22.80	2.16	2.16
	P-value	0.0032*	0.4572	0.0662*	0.0002*	0.1587	0.1587

<sup>1</sup>A row 10 x 2.5 ft = 0.0005739 acre. Statistical analyses were performed using a completely randomized design.

These results show a significant increase in clean beet weight with Vitazyme. Beet number increased with Vitazyme as well, but not significantly. Weight per beet was increased at P = 0.66, and the sugar content was significantly less with Vitazyme; this result conflicted with sugar analyses performed at Minnesota Valley Testing Laboratories in New Ulm (see below). Sugar production per acre was increased at P = 0.159.





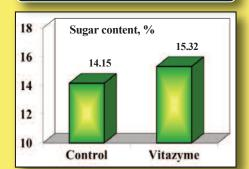


Increase in beet weight with Vitazyme: 20%

Increase in beet number with Vitazyme: 5%

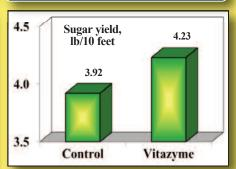
Increase in beet weight with Vitazyme: 18%

#### Beet Sugar Content



Decrease in beet sugar with Vitazyme: (-) 1.17 %-pts

#### Beet Sugar Yield



Increase in sugar yield with Vitazyme: 8%

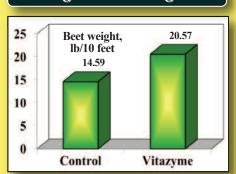
### Minnesota Valley Testing Laboratories, Inc. New Ulm, Minnesota (analyzed October 13, 2014)

Treatmen		Moisture s received)	Sugar content (as received)	Sugar content (dry)	Beet weight (as received)	Sugar yield	Sugar yield <sup>1</sup>
		%	%	g/100 g	lb/10 ft	1b/10 ft	lb/acre
Control	1 (south)	78.5	16.58	77.12	13.04	2.16	3,764
	2 (north)	80.1	14.94	75.08	16.44	2.46	4,286
	Mean	79.3	15.76	76.1	14.59	2.31	4,025
Vitazyme	1 (south)	78.9	15.70	74.41	23.12	3.63	6,325
	2 (north)	80.2	15.07	76.11	18.02	2.72	4,739
	Mean	79.6	15.39	75.26	20.57	3.18	5,532

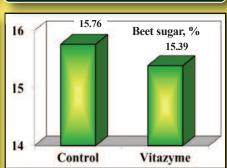
According to this analysis, the sugar output from Vitazyme treatment was considerably greater than the control as compared with the Southern Minnesota Sugar Beet Cooperative results. This was due to a higher sugar content in the Vitazyme treated beets than detected in the MSBC lab, and an even greater weight differential.

<sup>1</sup>A row 10 x 2.5 ft = 0.0005739 acre. Statistical analyses were performed using a completely randomized design.

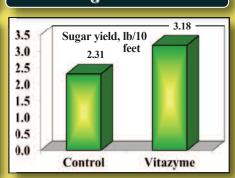
#### Sugar Beet Weight



#### Beet Sugar Content



#### Sugar Yield



Increase in beet weight with Vitazyme: 41%

Decrease in sugar content with Vitazyme: (-) 0.37 %-pts

Increase in sugar yield with Vitazyme: 38%

<u>Conclusions</u>: A split-field sugar beet study in south-central Minnesota revealed that a single 13 oz/acre Vitazyme application in-furrow at planting increased the yield of sugar considerably. The amount of increase depended upon the laboratory which performed the analyses, which values are summarized below.

		Change with Vitazyme					
	Beet weight	Beet number	Weight/Beet	Sugar content	Sugar yield		
Sugar beet coop lab	+20%	+5%	+18%	-1.17 %-point	+8%		
Minnesota Valley lab	+41%	_					

Based on these results, the sugar content of the beets was marginally reduced with Vitazyme, but the yield was greatly increased (20 to 41%), giving a net sugar yield increase of between 8 and 38%. These increases should be of major interest for those farmers wishing to improve the production and profitability of sugar beets.

706 East Broadway, Gladewater, Texas 75647 (903) 845-2163 FAX: (903) 845-2262

# 2014 Crop Results

# Vitazyme on Sugar Beets (for seed)

**Researchers**: Allen Smith, Wilbur Ellis crop consultant, and Jacob Hesseltine, Vital Grow Distribution LLC,

Waterville, Washington Farmer: Bill Worth, Precision Seed Production

Location: Quincy, Washington Variety: sugar beets for seed Planting date: early March Seedbed preparation: conventional *Planting rate*: unknown *Previous crop*: fallow

Soil type: black loamy sand *Irrigation*: center pivot

Experimental design: A 65-acre beet field was divided into sectors of 44 acres treated with Vitazyme early, and 21 acres untreated, using a center-pivot irrigation system for application. A later Vitazyme application was made to the entire field, with the objective of evaluating the effect of this product on the yield of beet seed.

#### 1. Vitazyme early

#### 2. Vitazyme early + late

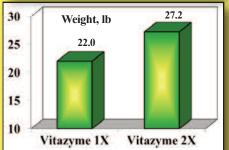
Fertilization: 50-75-100 lb/acre of N-P<sub>2</sub>O<sub>5</sub>-K<sub>2</sub>O, 1 lb/acre boron, 5 lb/acre magnesium, and 1 lb/acre copper <u>Vitazyme application</u>: (1) 13 oz/acre in late March after emergence on 44 acres; (2) 13 oz/acre over all areas on July 14, well after seed-set, along with insectiside, fungicide, and nutrients

Weather during the growing season: a very dry and hot year

Sampling date: August 11, shortly before harvest

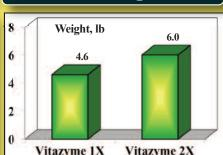
Growth results:

#### Total Plant Weight 30 Weight, lb



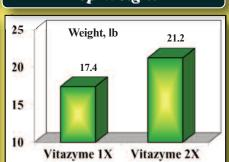
### Increase in total weight with Vitazyme: 24%

#### Root Weight



### Increase in root weight with Vitazyme: 30%

### Top Weight



Increase in top weight with Vitazyme: 22%

<u>Conclusions</u>: A beet seed trial in central Washington, using Vitazyme applied shortly after plant emergence and again after seed formation in July, compared with only the later application, revealed through plant sampling that the two applications improved total plant, root, and top weights by 24, 30, and 22% respectively. There was no way to determine actual seed yields for either treatment, but observations in the field indicated that the seed yield was proportional to vegetative growth. However, due to a late second Vitazyme application it is unlikely that this additional product increased seed yield, unless the addition plant vigor reduced seed loss due to disease and insect damage.

706 East Broadway, Gladewater, Texas 75647 (903) 845-2163 FAX: (903) 845-2262

# 2012 Crop Results

# Vitazyme on Sugar Beets

<u>Researcher</u>: James Anderson <u>Farmers</u>: Matt and Brian Huhnerkoch

Location:Belview, MinnesotaVariety:BetaPopulation:45,000 to 50,000 seeds/acreSoil type:clay loamPlanting date:April 19, 2012Irrigation:center pivot

Experimental design: A 60-acre sugar beet field was divided into Vitazyme treated and untreated areas, to

determine the effects of this product on beet yield and sugar content.

1. Control

2. Vitazyme

Fertilization: unknown

<u>Vitazyme application</u>: 13 oz/acre on the seeds at planting <u>Rainfall</u>: Only about 6 inches fell during the growing season.

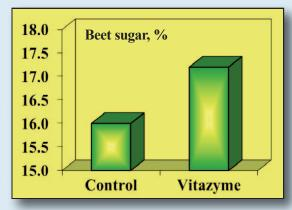
<u>Yield results</u>: Due to harvest restrictions it was impossible to measure exact yields of the two areas, but the farmers estimated that the Vitazyme treatment produced 1.0 ton/acre more beets.

#### Increase in beet yield with Vitazyme: 1.0 ton/acre

<u>Sugar results</u>: Evaluations of sugar were made for the two treatments.

Treatment	Sugar content	Sugar change
	%	%
Control	16.0	_
Vitazyme	17.2	+1.2

# Increase in sugar with Vitazyme: 1.2 percentage points



<u>Conclusions</u>: A sugar beet trial with Vitazyme produced an excellent 1.2 percentage-point increase in beet sugar compared with the control. The yield increase was estimated at 1.0 ton/acre. These results are similar to those observed during the previous two years at Huhnerkoch Farms.

706 East Broadway, Gladewater, Texas 75647 (903) 845-2163 FAX: (903) 845-2262

# 2011 Crop Results

# Vitazyme on Sugar Beets

<u>Researcher</u>: James Anderson <u>Farmer</u>: Bob, Brian, and Matt Huhnerkoch

Location:Belview, MinnesotaVariety:Crystal 265Soil type:clay loamPrevious crop:corn

Experimental design: A sugar beet field was divided into a Vitazyme treated and untreated portion to eval-

uate the effects of the product on sugar beet yield.

1. Control

2. Vitazyme

Fertilization: unknown

<u>Vitazyme application</u>: 13 oz/acre (1 liter/ha) applied after planting, and half ways through the growing season

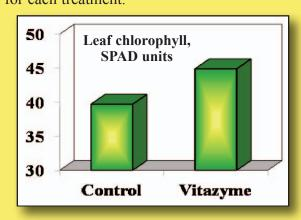
Weed control: glyphosate

Weather for 2010: very wet all season

<u>Chlorophyll results</u>: On July 26, 2010, 30 random leaves from each treatment were measured for chlorophyll using a Minolta SPAD Meter; the values were then averaged for each treatment.

Treatment	Leaf chlorophyll	Change
	SPAD units	
Control	39.7	<del></del>
Vitazyme	44.9	+5.2

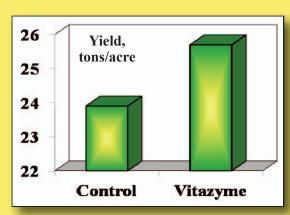
Increase in leaf chlorophyll with Vitazyme: +5.2 SPAD units



<u>Disease susceptibility</u>: **Vitazyme reduced the succeptibility of the roots the beet rot.** Yield results:

Treatment	Beet yield	Yield change
		tons/acre
Control	23.9	_
Vitazyme	25.7	+1.8 (+8%)

Increase in yield with Vitazyme: 8%



<u>Conclusion</u>: An on-farm sugar beet trial in southern Minnesota in 2010 revealed that Vitazyme increased sugar beet growth, disease resistance, and yield. The 1.8 tons/acre yield increase represented an 8% boost in yield, resulting from considerably more leaf area and chlorophyll (+5.2 SPAD units), showing this program to be highly productive for sugar beet growers in Minnesota.

706 East Broadway, Gladewater, Texas 75647 (903) 845-2163 FAX: (903) 845-2262

### Average Values for 2009 to 2011 in Ukraine

# Vitazyme on Sugar Beets

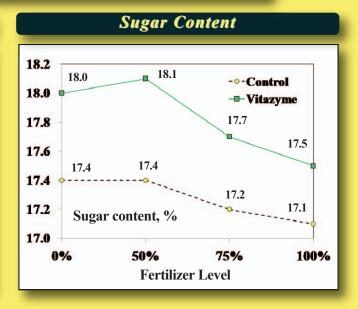
### Three-Year Averages With Four Fertilizer Levels

<u>Researcher</u>: V.V. Plotnikov <u>Location</u>: National Academy of Agrarian Sciences, Vinnytsia State Agricultural Research Station, Vinnytsia, Ukraine (Central Forest and Steppe Region)

		Fertilize		
Treatment	N	P <sub>2</sub> O <sub>5</sub>	K <sub>2</sub> O	Vitazyme <sup>1</sup>
		kg/ha		liter/ha
1. No Vita + 0% fert.	0	0	0	0
2. Vita + 0% fert.	0	0	0	1+1
3. No Vita + 50% fert.	80	60	80	0
4. Vita + 50% fert.	80	60	80	1+1
5. No Vita + 75% fert.	120	90	120	0
6. Vita + 75% fert.	120	90	120	1+1
7. No Vita + 100% fert.	160	120	160	0
8. Vita + 100% fert.	160	120	160	1+1
<sup>1</sup> Applied at 1 liter/ha twice, in r	nid-June a	nd early Jul	ly.	

### Average Values Over Three Years 2009 to 2011

#### **Beet Yield** 80 72.0 Beet yield, tons/ha 70 64.2 59.6 60 50 52.6 -o-Control Vitazyme 30 50% 75% 100% Fertilizer Level



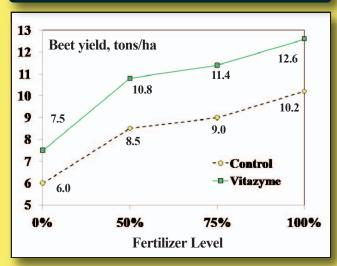
# Increase in beet yield with Vitazyme

No fert	+20%
50% fert	+23%
75% fert	+22%
100% fert	+20%

# Increase in beet sugar with Vitazyme

No fert	+0.6	percentage	point
50% fert	. +0.7	percentage	point
75% fert	. +0.5	percentage	point
100% fert	. +0.4	percentage	point

#### Sugar Yield



# Increased income with Vitazyme

No fert	+3,180	hrn/ha
50% fert	+5,180	hrn/ha
75% fert	+5,480	hrn/ha
100% fert	+5,730	hrn/ha

# Increase in sugar yield with Vitazyme

No fert	+25%
50% fert	+27%
75% fert	+27%
100% fert	+24%

<u>Conclusion</u>: Three years of sugar beet trials in Ukraine have revealed that two applications of 1.0 liter/ha greatly increased yield, sugar content, and sugar yield at each of four fertilizer levels. The extra income at the four levels ranged from 3,180 to 5,730 hrn/ha. These results prove the great efficacy of this program for sugar beet production in Ukraine.

706 East Broadway, Gladewater, Texas 75647 (903) 845-2163 FAX: (903) 845-2262

# 2011 Crop Results

# Vitazyme on Sugar Beets

<u>Researcher</u>: V.D. Strelkov, Ph.D., and D.Y. Nazarenko <u>Research organization</u>: State Research Institution, All-Russian Research Institute of Biological Plant Protection, Russian Agricultural Academy

<u>Location</u>: Russia <u>Variety</u>: Leopard <u>Previous crop</u>: winter wheat Planting rate: 6 to 7 seeds/meter Planting depth: 3 to 4 cm Planting date: April 25, 2011

<u>Experimental design</u>: A sugar beet test area of 100 m<sup>2</sup> was divided into four replicates with four treatments: a control, a standard stimulant product (Epin-Extra), and two Vitazyme treatments. The objective of the study was to measure the effects of these products on the growth, yield, and sugar production of the beets.

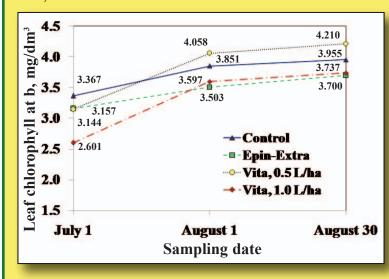
Treatment	Seed treatment	2-4 leaves	6-8 leaves
1. Control	0	0	0
2. Epin-Extra	0.012 L/ton	0.1 L/ha	0
3. Vitazyme	0	0.5 L/ha	0.5 L/ha
4. Vitazyme	0	1.0 L/ha	1.0 L/ha

Fertilization: 120 kg/ha N, 120 kg/ha P<sub>2</sub>O<sub>5</sub>, and 120 kg/ha K<sub>2</sub>O dry fertilizer in September of 2010

<u>Vitazyme application</u>: either 0.5 or 1.0 liter/ha sprayed on the leaves and soil with 300 liters/ha of water (see the table) at 2 to 4 leaves on May 30, and at 6 to 8 leaves on June 9, 2011

*Epin-Extra application*: 0.012 liter in 10 liters of water applied to 1 ton of seed on April 25, 2011; 0.1 liter/ha in 300 liters/ha at 2 to 4 leaves on May 30, 2011

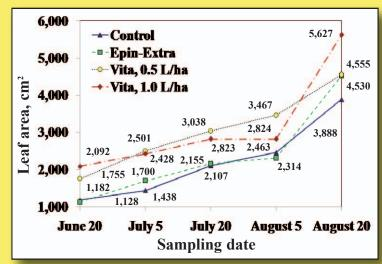
<u>Weed control</u>: Vector (1liter/ha) + Caribou (30 g/ha) + Lontrel (100 g/ha) at the second leaf pair; 30 days later, Fusilad Forte at 1 liter/ha



The highest chlorophyll levels of the leaves as the season progressed were with the 0.5 liter/ha Vitazyme treatment. The was followed by the control, and then the 1.0 liter/ha Vitazyme treatment. The Epin-Extra values were lowest.

Highest leaf chlorophyll density: Vitazyme at 0.5 liter/ha

<u>Leaf area results</u>: On five days during the growing season – June 20, July 5 and 20, and August 5 and 20 – the leaf area was measured using an AAC-100 meter.



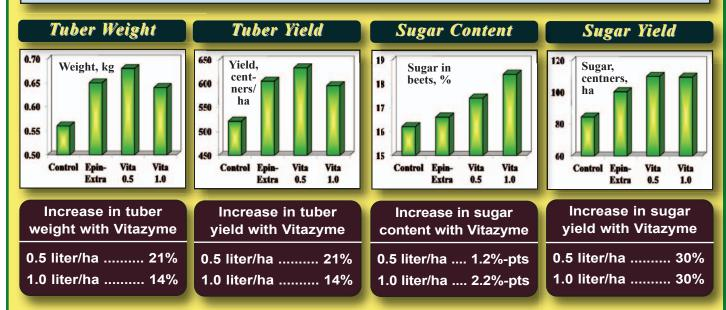
Both Vitazyme treatments caused the greatest leaf areas of the four treatments.

Increase in leaf area with Vitazyme (August 20)

0.5 liter/ha ..... +17% 1.0 liter/ha ..... +45%

Yield results: The beets were harvest on August 30 by hand. Plant density at this time was 93,000 plants/ha.

Treatment	Tuber	Weight	Tuber	Yield	Beet	Sugar	Sugar	Yield
	weight	change	yield	change	sugar	change	yield	change
	kg	kg	centners/ha	centners/ha	%	% point	centners/ha	centners/ha
1. Control	0.56	_	520.8 c	_	16.2 c	_	84.4 c	_
2. Epin-Extra	0.65	0.09 (+16%)	604.5 b	83.7 (+16%)	16.6 c	+0.4	100.3 b	15.9 (+19%)
3. Vitazyme, 0.5 L/ha	0.68	0.12 (+21%)	632.4 a	111.6 (+21%)	17.4 b	+1.2	110.0 a	25.6 (+30%)
4. Vitazyme, 1.0 L/ha	0.64	0.08 (+14%)	595.2 b	74.4 (+14%)	18.4 a	+2.2	109.5 a	25.1 (+30%)
HCP <sub>0.05</sub>			17.0		0.6			



<u>Conclusion</u>: This sugar beet trial in Russia revealed that Vitazyme, especially at 0.5 liter/ha applied twice, but also the 1.0 liter/ha rate, greatly improved weight (14 to 21%), root yield (14 to 21%), sugar content of the roots (1.2 to 2.2%-points), and total sugar yield (30%). These improvements were a reflection of a greater leaf area to photosynthesize and fix carbon, as well as improvements in the chlorophyll content of the leaf tissue as measured by a meter. The usual seed and foliar treatment, Epin-Extra, increased all growth and yield parameters but resulted in a much smaller sugar increase than did either Vitazyme treatment.

706 East Broadway, Gladewater, Texas 75647 (903) 845-2163 FAX: (903) 845-2262

# 2011 Crop Results

# Vitazyme on Sugar Beets

<u>Researcher</u>: Unknown <u>Location</u>: National Academy of Agrarian Sciences, Vinnytsia State Agricultural Research Station, Vinnytsia, Ukraine (Central Forest and Steppe Region)

<u>Variety</u>: Leonora <u>Soil type</u>: gray podzolic (organic matter = 2.2%, hydrolyzed N = 8.4

mg/100 g soil, P = 15.8 mg/100 g soil, exchangeable K = 12.4 mg/100 g soil, pH = 5.5)

<u>Experimental design</u>: A plot area of about 1 ha was planted to sugar beets, and a trial with four replicates using one Vitazyme treatment and four levels of fertilization was placed upon it. The objective of the test was to evaluate the effect of Vitazyme and fertilizer level on the yield of sugar for the beets.

1. No fertilizer, no Vitazyme

3. Low fertilizer, no Vitazyme

5. Medium fertilizer, no Vitazyme

7. High fertilizer, no Vitazyme

2. No fertilizer, plus Vitazyme

4. Low fertilizer, plus Vitazyme

6. Medium fertilizer, plus Vitazyme

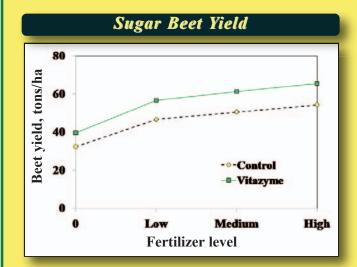
8. High fertilizer, plus Vitazyme

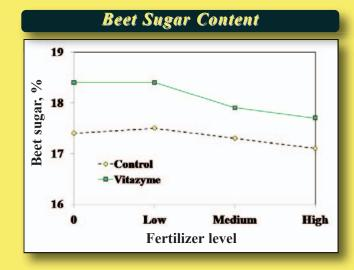
*Fertilization*: Phosphorus and potassium were applied in the fall during the main tillage operation, and nitrogen was spring applied, and incorporated before planting.

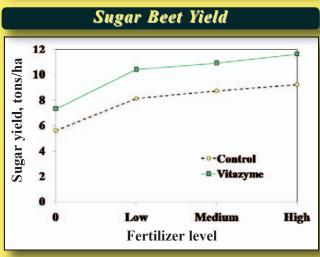
Treatments 3 and 4:  $80-60-80 \text{ kg/ha N-P}_2\text{O}_5\text{-K}_2\text{O}$ Treatments 5 and 6:  $120-90-120 \text{ kg/ha N-P}_2\text{O}_5\text{-K}_2\text{O}$ Treatments 7 and 8:  $160-120-160 \text{ kg/ha N-P}_2\text{O}_5\text{-K}_2\text{O}$ 

<u>Vitazyme application</u>: 1 liter/ha sprayed on the leaves and soil (1) June 21, 2011, and (2) July 10, 2011 <u>Sugar and beet yield results</u>:

Treatment	Beet yield	Change	Sugar content	Change	Sugar yield	Change
	tons/ha	tons/ha	%	%-points	tons/ha	tons/ha
1. No fert, no Vita	32.3	_	17.4	_	5.6	_
2. No fert, + Vita	39.5	7.2 (+22%)	18.4	+1.0	7.3	1.7 (+30%)
3. Low fert, no Vita	46.5	_	17.5	_	8.1	_
4. Low fert, + Vita	56.5	10.0 (+22%)	18.4	+0.9	10.4	2.3 (+28%)
5. Medium fert, no Vita	50.4	_	17.3	_	8.7	_
6. Medium fert, + Vita	61.1	10.7 (+21%)	17.9	+0.6	10.9	2.2 (+25%)
7. High fert, no Vita	54.1	_	17.1	_	9.2	_
8. High fert, + Vita	65.3	11.2 (+21%)	17.7	+0.6	11.6	2.4 (+26%)







Vitazyme gave uniform increases in yield (21 to 22%) at all four fertility levels, and also increased sugar content of the beets (by 0.6 to 1 percentage point) despite higher yields, though sugar content increased a bit less as the fertilizer levels and yields increased. Final sugar yield for all four fertilizer levels was markedly improved by Vitazyme (25 to 30%).

<u>Income results</u>: Profits with Vitazyme were improved markedly at all four fertilizer levels, from 3,280 hrn/ha for none added, to 4,680 hrn/ha at the low level, to 5,030 hrn/ha for the medium level, and to 5,280 hrn/ha for the high fertilizer level.

<u>Conclusion</u>: This sugar study in Ukraine, using four fertilizer levels and one Vitazyme regime (1 liter/ha applied twice to the leaves and soil), showed that beet and sugar yields were markedly and uniformly improved at all fertilizer levels. Besides, the sugar content of the beets was increased by 0.6 percentage point or more, the increase decreasing slightly as the fertilizer rate increased. These results are summarized below. The Vitazyme program is shown to be an excellent practice to incorporate into sugar beet production in Ukraine.

Increases with Vitazyme							
No fert Low fert Medium fert High fert							
Beet Yield	22%	22%	21%	21%			
Sugar conter	nt 1.0 %-pt	0.9 %-pt	0.6 %-pt	0.6 %-pt			
Sugar yield	30%	28%	25%	26%			
Profit	3,280 hrn/ha	4,680 hrn/ha	5,030 hrn/ha	5,280 hrn/ha			

706 East Broadway, Gladewater, Texas 75647 (903) 845-2163 FAX: (903) 845-2262

# **2009 Crop Results**

# Vitazyme on Sugar Beets

Researcher: O.V. Kornijchuk, V.V. Plotnikov, and agronomic scientists

Organization: Vinnytsia State Agricultural Experiment Station, Ukraine Academy of Agrarian Sciences,

Vinnytsia, Ukraine

Location: Ukraine central forest-steppe area near Vinnytsia

Planting date: April 14, 2009 Seeding rate: 100.000 seeds/ha

<u>Varieties</u>: Oleksandria, Karmelita, and Yustina <u>Tillage</u>: plowing, harrowing, and cultivating

Previous crop: winter wheat

*Soil type*: gray forest steppe soil; in the 0-30 cm layer, 2.2% organic matter, 8.4 mg/100 g of soil "hydrolyzed nitrogen", 15.8 mg/100g of soil phosphorus, 12.4 mg/100 g of soil exchangeable potassium, and pH=5.5.

<u>Experimental design</u>: A series of replicated plots (two reps) at the experiment station was established to grow three varieties of sugar beets, using two applications of Vitazyme on the treated area. The objective was to determine the effect of Vitazyme on the crop's yield, sugar content, and total sugar production.

#### 1. Control

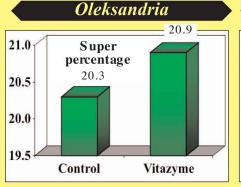
#### 2. Vitazyme

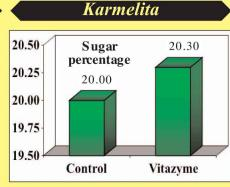
Fertilization: 60 kg/ha N, 30 kg/ha P<sub>2</sub>O<sub>5</sub>, and 60 kg/ha K<sub>2</sub>O; N applied in the spring, P and K in the fall

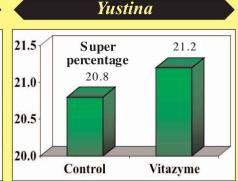
<u>Vitazyme application</u>: (1) 1 liter/ha on the plants and soil on June 20, 2009; (2) 1 liter/ha on the plants and soil on July 10, 2009

Harvest: unknown

Sugar conent results: At harvest time, the sugar percentage of each variety was determined.







Increase in sugar

0.6 percentage point

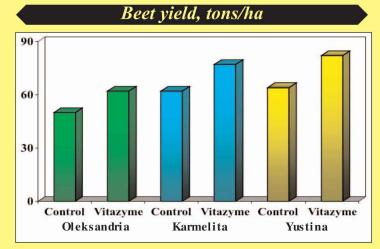
Increase in sugar
0.3 percentage point


Increase in sugar

0.4 percentage point

Yield results: The crop was harvested the fall of 2009, with the following results.

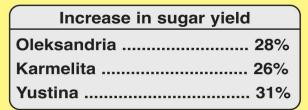
Beet yield	Yield change
tons/ha	tons/ha
50.0	
62.0	12.0 (+24%)
62.0	
77.0	15.0 (+24%)
64.0	
82.0	18.0 (+28%)
	tons/ha  50.0 62.0  62.0  77.0

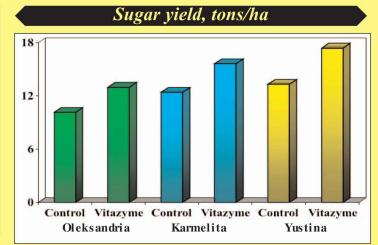




#### Sugar yield results:

Treatment	Sugar yield	Yield change
	tons/ha	tons/ha
Oleksandria		
Control	10.15	_
Vitazyme	12.96	2.81 (+28%)
Karmelita		
Control	12.40	
Vitazyme	15.63	3.23 (+26%)
Yustina		
Control	13.31	_
Vitazyme	17.38	4.07 (+31%)





<u>Conclusions</u>: This Vitazyme study on three sugar beet varieties in Ukraine proved that only two applications of Vitazyme can markedly increase beet yield — from 24 to 28% — while at the same time increase the sugar content of the beets, from 0.3 to 0.6 percentage points. These improvements brought about total sugar yield increases of from 26 to 31%, huge enhancements of total sugar output with these very low application levels of active agents. These highly profitable results show that Vitazyme is a very viable option for sugar beet growers in Ukraine, and in other countries of Eastern Europe.

706 East Broadway, Gladewater, Texas 75647 (903) 845-2163 FAX: (903) 845-2262

# **2009 Crop Results**

# Vitazyme on Sugar Beets

Researcher: O.V. Kornijchuk, V.V. Plotnikov, and agronomic scientists

Organization: Vinnytsia State Agricultural Experiment Station, Ukraine Academy of Agrarian Sciences,

Vinnytsia, Ukraine <u>Location</u>: Ukraine central forest-steppe area near Vinnytsia

<u>Planting date</u>: April 14, 2009 <u>Seeding rate</u>: 100.000 seeds/ha <u>Variety</u>: Snizhana <u>Tillage</u>: plowing, harrowing, and cultivation <u>Previous crop</u>: winter wheat

Soil type: gray forest steppe soil; in the 0-30 cm layer, 2.2% organic matter, 8.4 mg/100 g of soil "hydrolyzed nitrogen", 15.8 mg/100g of soil phosphorus, 12.4 mg/100 g of soil exchangeable potassium, and pH=5.5. Experimental design: A sugar beet field was established having two replications, using four fertility levels, to determine the effectiveness of Vitazyme in affecting beet yield, sugar content, and sugar yield.

			Fertilizer <sup>1</sup>		
Treatment	Vitazyme	Nitrogen	$P_2O_5$	K <sub>2</sub> O	
			kg/ha		
1. No fertilizer	0	0	0	0	
2. No fert + Vitaz	Yes	0	0	0	
3. 50% fertilizer	0	80	60	80	
4. 50% fert + Vita	Yes	80	60	80	
5. 75% fertilizer	0	120	90	120	
6. 75% fert + Vita	Yes	120	90	120	
7. 100% fertilizer	0	160	120	160	
8. 100% fert + Vita	Yes	160	120	160	
<sup>1</sup> P <sub>2</sub> O <sub>5</sub> and K <sub>2</sub> O were applied the fall of 2008; N was applied the spring of 2009.					

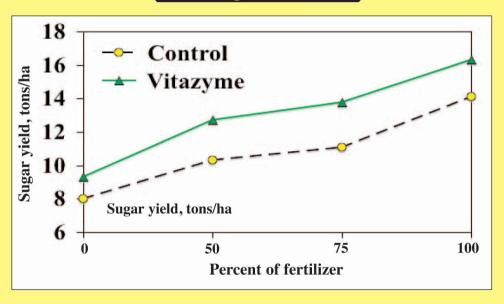
Fertilization: See the table above.

<sup>1</sup>Comparisons at the same fertilizer level.

<u>Vitazyme application</u>: (1) 1 liter/ha on the leaves on June 20, 2009; (2) 1 liter/ha on the leaves on July 10, 2009. <u>Yield results</u>:

Treatment	Beet yield	Change <sup>1</sup>	Sugar content	Change <sup>1</sup>	Sugar yield	Change <sup>1</sup>	Added income <sup>1</sup>
	tons/ha	tons/ha	%	%	tons/ha	tons/ha	hrn/ha
1. No fertilizer	40.0		20.3		8.0		_
2. No fert + Vitaz	45.5	5.5 (+14%)	20.5	0.2 (+1%)	9.3	1.3 (+16%)	975
3. 50% fertilizer	50.5		20.4	<del></del>	10.3	-	_
4. 50% fert + Vita	61.0	10.5 (+21%)	20.8	0.4 (+2%)	12.7	2.4 (+23%)	2,225
5. 75% fertilizer	55.0		20.1		11.1		
6. 75% fert + Vita	67.5	12.0 (+22%)	20.4	0.3 (+1%)	13.8	2.7 (+24%)	2,600
7. 100% fertilizer	70.0	-	20.1	-	14.1	-	
8. 100% fert + Vit	a 80.5	10.5 (+15%)	20.3	0.2 (+1%)	16.3	2.2 (+16%)	2,225

#### Sugar Yield



<u>Conclusions</u>: This Ukrainian sugar study revealed that, at every fertilizer level, Vitazyme increased the sugar production, first by increasing the beet yield, and then the sugar percentage at each level. Besides, the added income for each fertilizer level was substantial. These results prove that Vitazyme is a highly viable sugar beet amendment for Ukrainian agriculture.

706 East Broadway, Gladewater, Texas 75647 (903) 845-2163 FAX: (903) 845-2262

## 2009 Crop Results

# Vitazyme on Sugar Beets

<u>Researcher</u>: unknown <u>Research organization</u>: Obolon-Agro <u>Location</u>: Ukraine <u>Variety</u>: Alexandria <u>Soil type</u>: unknown <u>Planting date</u>: unknown

<u>Experimental design</u>: A field of sugar beets was divided into a control (untreated) and a Vitazyme treated area,

2. Vitazvme

for the purpose of determining the effect of this product on sugar beet yield and sugar yield.

### 1. Control

Fertilization: unknown

Vitazyme application: two spray applications at 1.0 liter/ha each time

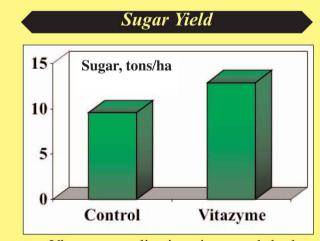
Yield results:

Treatment	Beet yield	Chamge	Sugar content	Change	Super yield	Change
	tons/ha	tons/ha	%	%	tons/ha	tons/ha
Control	48		20.0	· <del></del>	9.6	
Vitazyme	60	12 (+25%)	21.5	1.5 (+8%)	12.9	3.3 (+34%)

# Increase in beet yield with Vitazyme: 25%

Increase in sugar content with Vitazyme: 8%

Increase in sugar yield with Vitazyme: 34%



<u>Conclusions</u>: This Ukrainian sugar beet study revealed that two Vitazyme applications increased the beet yield (25%), the sugar content of the beets (1.5 percentage points), and the total sugar yield (34%). This great boost is sugar production reveals the potential of this product to aid Ukraine's agriculture.

706 East Broadway, Gladewater, Texas 75647 (903) 845-2163 FAX: (903) 845-2262

# 2007 Crop Results

# Vitazyme on Sugar Beets

Researcher: Sergei Velichko and Zhenya Moskalov

<u>Location</u>: Visnitsa, Olgopil, Ukraine <u>Planting date</u>: first part of April

Soil type: mollisol

Organization: Agrimatco - Ukraine, Kiev, Ukraine

Variety: Hamber

**Watering**: center-pivot irrigation

Planting rate: unknown

<u>Experimental design</u>: A field was divided into a Vitazyme treated and untreated area to determine the effect of the product on increasing sugar beet yield. Another product, called Amcolon B, a fertilizer, was added to Vitazyme to evaluate a possible synergism.

1. Control

2. Vitazyme

3. Vitazyme + Amcolon

*Fertilization*: autumn of 2006, 350 kg/ha 0f Kalimag super (potassium and magnesium sulfates), and 150 kg/ha of MAP (12-52-0% N-P<sub>2</sub>O<sub>5</sub>-K<sub>2</sub>O); June 15, 200 kg/ha of ammonium nitrate and lime

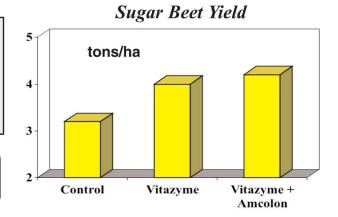
<u>Vitazyme application</u>: two foliar treatments of 3 liters/ha each time: (1) June 11, at 4 to 5 leaves; (2) June 29 at 8 leaves

Amcolon application: A 30-0-22.5-3.5 (Mg)-1.5 (B) + TE product, applied with Vitazyme at 3.0 liters/ha

*Harvest date*: unknown

Treatment	Yield	Yield change	
	kg/12 plants	kg/12 plants	
1. Control	3.2		
2. Vitazyme	4.0	0.8 (+25%)	
3. Vitazyme + Amcolon	4.2	1.0 (+31%)	

# Beet yield increase with Vitazyme: 25%



<u>Yield results</u>: Twelve average plants from each treatments were harvested and weighed.

<u>Conclusions</u>: In this Ukranian sugar beet trial, Vitazyme alone increased the beet yield by 25% over the control, while additional foliar fertilizer nutrients (N, K, Mg, and B) further boosted yield by 31%. Thus, the efficacy of Vitazyme to improve sugar beet yield, and synergize with foliar nutrients, is demonstrated in this farm study.